

### Asian Journal of Research in Zoology

4(3): 18-33, 2021; Article no.AJRIZ.69455

ISSN: 2582-466X

# Ethnozoological Study on Ichthyotherapy among the Suku People (Feshi Territory, Kwango Province), Democratic Republic of the Congo

Victor Pwema Kiamfu<sup>1\*</sup>, Patience Kivudi<sup>2</sup>, Willy Lusasi Swana<sup>1</sup>, Santos Kavumbu Mutanda<sup>1</sup>, Clément Munganga Kilingwa<sup>1</sup>, Angélique Osobo Yakolina<sup>2</sup>, Koto-Te-Nyiwa Ngbolua<sup>1,3</sup> and Jean-Claude Micha<sup>4</sup>

<sup>1</sup>Department of Biology, Faculty of Sciences, University of Kinshasa, Democratic Republic of the Congo.

<sup>2</sup>Department of Biology-Chemistry, Exact Sciences Section, Institut Supérieur Pédagogique de Kikwit, Democratic Republic of the Congo.

<sup>3</sup>Department of Basic Sciences, Faculty of Medicine, University of Gbado-lite, Gbado-lite, Democratic Republic of the Congo.

<sup>4</sup>Research Unit in Environmental and Evolutionary Biology, University of Namur, Belgium.

### Authors' contributions

This work was carried out in collaboration among all authors. Authors VPK, PK and WLS designed the study, performed the statistical analysis, wrote the protocol and wrote the first draft of the manuscript. Authors SKM, CMK and AOY managed the analyses of the study. Authors VPK, KNN and JCM managed the literature searches. All authors read and approved the final manuscript.

### Article Information

DOI: 10.9734/AJRIZ/2021/v4i330116

Editor(s):

(1) Dr. Layla OmranElmajdoub, Misurata University, Libya.

<u>Reviewe</u>

(1) Abu Ansar Md. Rizwan, Bangladesh.

(2) Ebrahim Alinia-Ahandani, Payame Noor University, Iran.

Complete Peer review History: <a href="http://www.sdiarticle4.com/review-history/69455">http://www.sdiarticle4.com/review-history/69455</a>

Received 12 April 2021 Accepted 22 June 2021 Published 28 June 2021

Original Research Article

### **ABSTRACT**

A survey was conducted from August 15, 2019 to February 20, 2020 among 67 traditional healers in order to know the species of fish that are used in the composition of traditional medicines used to treat some diseases in the Kambundi-Nganga Group, Ganaketi Sector, Feshi Territory in Kwango (DR Congo). The results obtained show that seventeen (17) species of fish belonging to 14 genera, 12 families and 8 orders are used by traditional healers to treat 24 pathologies. The fish of the order Siluriformes offer eight (8) species of fish which are used in the preparation of

\*Corresponding author: Email: victorpwema@gmail.com;

medicines for treating diseases. The fish species frequently used are respectively: Parauchenoglanis punctatus (31.3%), Clarias ebriensis and Gymnallabes typus representing respectively 16.4% and Malapterurus electricus (12%). It is followed by the order of Characiformes and Perciformes with respectively two species of fish. Fish of the orders Osteoglossiformes, Channiformes, Cyprinodontiformes, Symbranchiformes and Cypriniformes are represented by one species. The most treated pathologies are: bronchitis, asthma, dysmenorrhea and rheumatism. The most used parts of the fish are bones (32%), head bones (24%), fins (19%), scales (6%) or sometimes the whole fish (15%). It is therefore desirable that in-depth chemical and pharmacological studies be conducted in order to scientifically validate the use of fish in ichthyotherapy and to identify the active principles with therapeutic value for each species.

Keywords: Ichthyotherapy; traditional practitioners; Kambundi-Nganga; feshi; kwango; democratic republic of the Congo.

### 1. INTRODUCTION

According to the World Health Organization, more than 80% of the population in Africa rely on Traditional Medicine (TM) to solve their primary health problem [1,2].

In the Democratic Republic of Congo (DRC), access to health care being beyond the reach of the low-income population, some people turn to TM, which is less expensive and which they also consider more effective than modern therapy [3,4,5,6,7]. In this case, traditional healers draw the raw material from the natural environment [8]. Thus, certain species of plants, animals in general and more particularly fish are used [9,10] to treat certain diseases.

Due to its faunistic and floristic diversity, the DRC constitutes an important reservoir of biological diversity [11,12], which allows it to occupy a privileged place among the countries of the Congo Basin with traditional know-how based on plants and/or animals [9].

The fish fauna of the ichthyological province of Congo is the most diverse in Africa [13,14]. There are, to date, about 1250 described fish species [15]. In the market, these fish are readily available fresh or smoked [16,17,18] and are used for food and feed, where they provide more than 60% of the protein [19,20,21], in aquaria, and they also provide the raw material in TM for the preparation of some medicinal recipes [22].

Most of the work done on the ichthyofauna of the Congo Basin is limited to systematics [23,24], the feeding ecology of a few groups of fishes [25,26,27] and the modes of adaptation of some of them to occupy different ecological niches [28]. In contrast, studies of fish used in Traditional Pharmacopoeia for medicinal

purposes are rare, if not almost non-existent. Yet, fish are sources of unsaturated fatty acids that can prevent consumers from cardiovascular diseases [29].

The present study aims to inventory the fish species used by traditional healers in the Traditional Pharmacopoeia in the Kambundi-Nganga group in the Kwango Province in the Democratic Republic of Congo.

More specifically, it involves collecting, identifying and listing the species of fish used to treat certain pathologies, listing the diseases treated with these fish, determining the parts of the fish used to treat diseases and the administration mode. To our knowledge, this is the first time that such a study has been carried out in DR Congo.

### 2. MATERIALS AND METHODS

### 2.1 Study Setting

This study was conducted in the Kambundi-Nganga groupement (Fig. 1), located in the Ganaketi sector, Feshi Territory, Kwango Province, DRC. This groupement is located 278 km south of the town of Kenge, capital of Kwango Province. It is bordered to the north by the Kakombi and Mwela groups; to the south by the Kitaka group; to the east by the Tsay (Inzia) River and to the west by the Bakali River, the Kambundi-Tumbi and Ngima groups. This group has 18 villages and was recognized as an administrative entity of the Ganaketi sector in 1957 by the Decree of May 10, 1957 on indigenous constituencies and, Decision No. 152 / F.226.3 / 1959 will confirm this recognition.

The Kambundi-Nganga group is bathed in an AW4 type climate according to the Köppen

classification. A humid tropical climate characterized by two main seasons, including four dry months (May, June, July and August) and eight rainy months (September to April) with a small dry season which runs between January and February [30]. The average annual rainfall is plus or minus 1600 mm. It reaches 1.700 mm in the central-eastern part of the region and 1500 mm in the southern part. This rainfall is spread from September to December, with abundant rainfall in November and from February to April, with abundant rainfall in April. The hydrography of this group consists of the Makava, Lembwa. Lumbala, Tseyi, Mubidi and Musambu rivers. The majority of these streams flow into the Mbimbi River, which in turn flows into the Inzia River [30].

### 2.2 Biological Materials

The biological material for this study consists of 17 species of freshwater fish used in the PT of the Kambundi-Nganga cluster to treat common pathologies.

### 3. METHODOLOGY

### 3.1 Surveys

Data were collected from 67 traditional practitioners operating in the Kambundi-Nganga grouping using a survey questionnaire. The focus group was also used to collect data from sensitive and demanding individuals. The snowball sampling technique was used [10].

Before the actual survey, a pre-survey was carried out in October 2019 in the same environment to certify and confirm the presence of traditional healers. The survey itself was carried out between November 2019 and April 2020. The basic questions (appendix 1) of the research were those of knowing the species of fish used in the Traditional Pharmacopoeia in this grouping, the parts of fish used, the pathologies treated as well as the mode of administration.

To be part of this study, the following criteria were taken into account:

- To have the age of reason and not to be less than 18 years old.
- To be a native of the Kambundi-Nganga group or to have lived there for at least 25 years.

 To be a traditional healer or an initiate of natural and traditional healings.

### 3.2 Ichthyological Sampling

interviewing traditional healers, After vernacular names of the fish used were noted in the local language, Kisuku. Then, experimental fisheries were the local language, Kisuku. Then, experimental fisheries were organized to collect fish specimens. During sampling, nets with mesh sizes of 2, 3 and 10 cm between knots, hooks of numbers 20, 16 and 18 and pots were used. The collected fish were fixed with a 10% formalin solution and then preserved in 97% alcohol before being identified in the laboratory. The fish were collected in order to confirm their presence in the rivers of this grouping, but also to certify the claims of the traditional healers by asking them to identify the species they refer to by their vernacular names.

### 3.3 Identification of the Fish

The identification was made from the determination keys proposed by [14,31,32,33,34,35] available at the Laboratory of Limnology, Hydrobiology and Aquaculture of the Department of Biology of the Faculty of Science of the University of Kinshasa.

### 3.4 Analysis and Statistical Processing of Data

The data obtained were compiled according to the category of questions on the survey form and the systematic classification rank of the fishes and then encoded on the Excel spreadsheet. The relative abundance by order and family of fish species was calculated and expressed as a percentage. The absolute frequency (%) of the different categories of questions on the survey form was calculated. The results obtained were presented in tables and graphs using Excel 2013 and Origin 6.1 software.

### 4. RESULTS

### 4.1 Profile of Respondents

Table 1 gives the socio-demographic profile of the respondents.

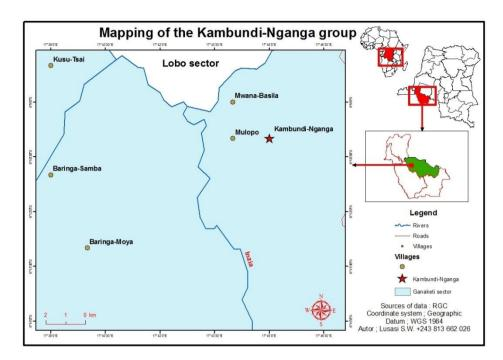


Fig. 1. Kambundi-Nganga grouping in the Ganaketi Sector, Feshi Territory

Table 1. Profile of traditional practitioners interviewed in the Kambundi-Nganga group

Age group (years)	Sex		Frequency of	Tradipratician	
	Male	Female	observation	Yes	No
26-30	2	1	3	2	1
31-35	3	1	4	4	-
36-40	1	-	1	1	-
41-45	4	2	6	6	-
46-50	9	3	12	12	-
51-55	10	4	14	13	1
56-60	6	3	9	8	1
61 to more	8	10	18	18	-
Total	43	24	67	64	3
%	64.1	35.8	100	95.5	4.4

Of the 67 people interviewed, 53 people, or 71.1%, were between 46 years and older and 14 people, or 20.9%, were between 26 and 45 years old. There were 43 men (64.8%) and 24 women (35.8%). Regardless of the age considered, the male gender dominates over the female gender. This trend is reversed for the age group of 61 years and older, where there are more women than men. Of the respondents, 64 (95.5%) are in fact traditional healers and 3 (4.5%)not. The latter three are are tradipractitioner assistants.

### 4.2 Information on Seniority in the Profession of Traditional Healer

The tradipractitioners consulted have been in the profession from 0 to more than 25 years. A large

number have been in the profession for 26 years or more (16 out of 67, or 23.9%), followed by the 11-15 year age group (15 out of 67, or 22.4%), the 6-10 year age group (13 out of 67, or 19.4%), the 21-25 year age group (12 out of 67, or 17.9%), the 16-20 year age group (8 out of 67, or 11.9%), and finally the 0-5 year age group (3 out of 67, or 4.48%) (Fig. 2).

### 4.3 Mode of Acquisition of Therapeutic Knowledge

The respondents acquired the knowledge of the tradipractor profession in three different ways: thirty-one (31) out of 67 (46.3%) benefited from a family legacy, 33 (49.3%) were initiated by

masters and 3 respondents (4.48%) were initiated by divine inspiration (Fig. 3).

### 4.4 Other Professions Practiced by the Traditional Healers Surveyed

Table 2 presents the other professions practiced by the respondents.

The people surveyed do not only work as traditional healers but also perform other tasks. According to the same results, thirty-one (31)

people (46.26%) are farmers, 16 (23.88%) are teachers, 5 (7.46%) are herders, 5 others (7.46%) are traders and the other categories of professions are less representative.

### 4.5 List of Fish Used in the Traditional Pharmacopoeia

The list of fish used to treat common diseases in the Kambundi-Nganga group is shown in Table 3

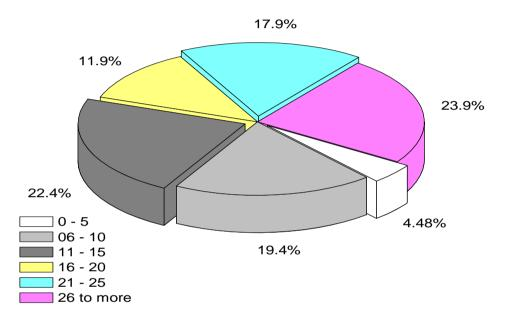


Fig. 2. Length of time in the traditional medicine profession

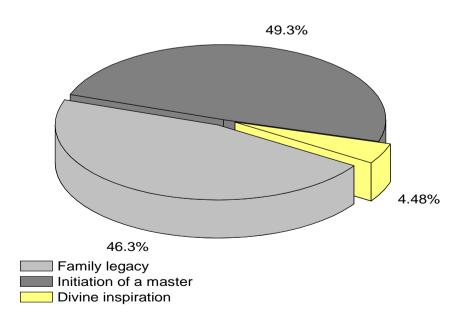


Fig. 3. Mode of acquisition of therapeutic knowledge

Table 2. Other occupations of respondents

Occupation	Frequency	Sex		Percentage (%)
•		Male	Female	
Farmer	31	13	18	46,26
Teacher	16	15	1	23,88
Breeder	5	5	-	7,46
Trader	5	5	-	7,46
Nurse (midwife)	3	-	3	4,47
Customary chief	3	2	1	4,47
Student	2	1	1	2,98
Veterinarian	1	1	-	1,49
Police officer	1	1	-	1,49
Total	67	43	24	99,96

Table 3. List of fish used in the traditional pharmacopoeia in the Kambundi-Nganga group

Orders	Family	Genus	Especies	Vernacular names	
	_			Kisuku	Kikongo
Siluriformes	Amphyliidae	Doumea	Doumea sp	Mukhukuti	Mukulukul
					u
	Claroteidae	Parauchenoglanis	P. punctatus	Kikaka	Kikaka
	Clariidae	Clarias	C. anglensis	Ngola	Ngolo
			C. ebriensis	Kitsinga	Kakunda
			С	Muzuka	Kakunda
			.buthupogon		
			C. pachynema	Ngani	Kakunda
		Gymnallabes	G. typus	Tsombi	Musombi
	Malapteruridae	Malapterurus	M. electricus	Nganzi	Nina
Perciformes	Anabantidae	Microctenopoma	M. nanum	Kibadi	Kibadi
	Cichlidae	Tilapia	T. sp	Kikedia	Kimbata
Cypriniformes	Cyprinidae	Raiamas	R. sp	Musunza	Mubalo
Osteoglossiform	Mormyridae	Marcusenius	M. sp	Pimba	Lupimbi
es					
Channiformes	Channidae	Parachanna	P. obscura	Mungusu	Mungusu
Synbranchiforme	Mastacembelida	Mastacembelus	M. niger	Mudianga	Musanga
S	е				
Characiformes	Alestidae	Alestes	A. inferus	Tsodi	Kalakala
		Phenacongrammu	P. sp	Tsemakhad	Munganza
		S		i	
Cyprinodontiform	Cyprinodontidae	Aphyosemion	A. australe	Muthanda	Ndakala
es					
8	12	14	17		

A total of 17 species of fish are used in the composition of medicinal recipes of traditional practitioners in the Kambundi-Nganga group to treat pathologies. These fish belong to 14 genera, 12 families and 8 orders.

### 4.6 Relative Abundance of Fish Orders

The relative abundance of the orders of fish used in the composition of the medicinal recipes of traditional healers as visualized in Fig. 4 shows that the order *Siluriformes* is the most

represented (46.5%) followed by *Characiformes* (11.9%) and *Perciformes* (11.9%). The orders Osteoglossiformes, Channiformes, Cyprinodontiformes, Symbranchiformes and Cypriniformes are represented at 5.94% each.

### 4.7 Relative Abundance of Fish Families

Of the twelve (12) families of fish identified, those of *Clariidae* (14.3%) and *Alestidae* (14.3%) are more abundant than the others which represent 7.14% respectively (Fig. 5).

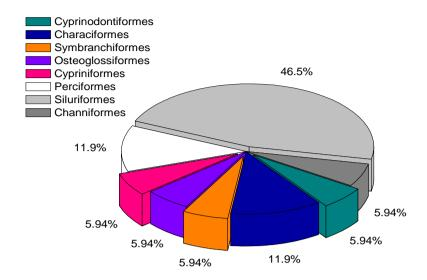


Fig. 4. Relative abundance of fish orders identified and used in the Traditional Pharmacopoeia

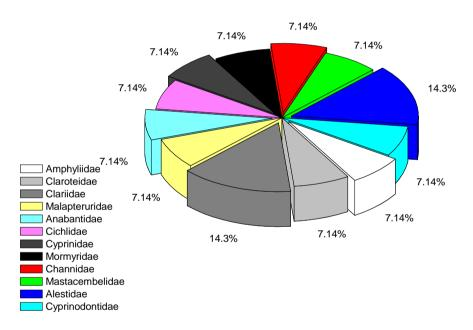


Fig. 5. Relative abundance of fish families identified and used in the traditional pharmacopoeia

### 4.8 Frequency of Use of Species

With regard to the results visualized in Fig. 6, we note that the frequency of use of the fish Parauchenoglanis punctatus (31.3%) is the highest, followed by Gymnallabes typus and Clarias ebriensis (16.4%),Malapterurus electricus (12%);Clarias angolensis (10.4%),Raiamas (9%),Phenacongrammus sp (7.4%), Marcusenius sp, Doumea sp and Microctenopoma nanum (6%). The other species have a low frequency of use.

### 4.9 Fish Parts Used to Treat Pathologies

According to the information in Fig. 7, several parts of the fish are used by traditional practitioners to prepare recipes that can be used to treat diseases. These are bones (32%), head bones (24%), fins (19%), whole fish (15%), scales (6%), muscles (2%) and finally fat and eggs (1% respectively).

### 4.10 List of Diseases Treated with Fish

The list of diseases treated with the different fish parts is shown in Table 4.

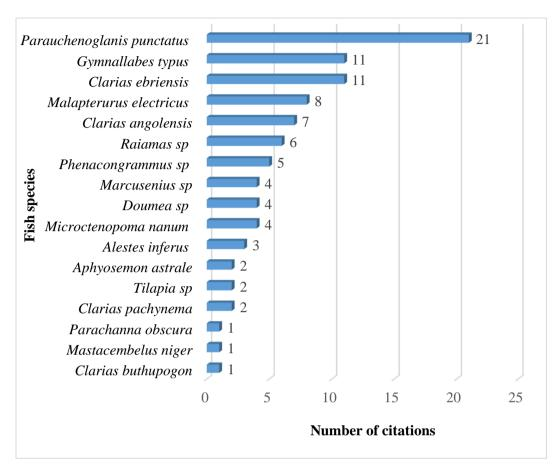


Fig. 6. Frequency of use of fish species in traditional pharmacopoeia

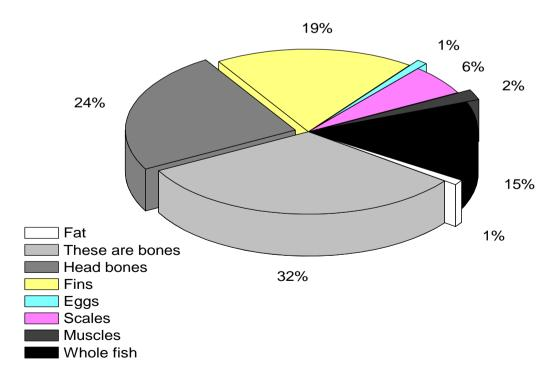


Fig. 7. Proportion (%) of fish parts used by traditional healers to treat diseases

Table 4. List of diseases treated by traditional healers using fish

Medical expression	Vernacular names		
•	Kisuku	Kikongo	
Bronchitis	Tsuaswa	Kifwengi	
Rheumatism	Ngwelumuna	Maladiyamikwa	
Internal hernia	Mukawa	Mbumbi	
Dysmenorrhea	Kilunza	Mengayampasi	
Secondary sterility	Nzembakipakasa	Bukobo	
Irregular contractions	Ndambi	Misongoyandambi	
Dental caries	Kibadi	Mbumbuyameno	
Asthma	Muthulu	Kihema	
Kwashiorkor	Kimbengi	Kibuba	
Accelerated or early contractions	Kafusu	Misongoyandundila	
Epilepsy	Tsaku	Ngambu	
Heavy and long-lasting periods	Kihati	Ngondayanda	
Disseminated erythema	Bikwasa	Makwanzayanene	
Enuresis	Kusuba	Kusuba na nzo	
Weakness and crying in infants	Mulepa	Kulembayanitu	
Ascites	Kisulu	Mbimbidi	
Mental disorders	Bweni	Kilawu	
Umbilical hernia	Mukumba	Mutolo	
Hiccups	Kihikwa	Kishikushiku	
Placental retention	Nangakibu	Kibuyakukangama	
Leprosy	Bwasi	Wazi	
Mycosis	Lota	Loto	
Philtre	Pungu	Kimvangu	
Sterility of small cola	Bukhobubwamungadiadia	Bukoboyangadiadia	

The results of Table 4 above show that the traditional healers of the Kambundi-Nganga group treat 24 diseases with fish. They treat both somatic and psychic pathologies. This is the case of Bweni (mental disorders due to the transgression of traditional customs) and Pungu (philtre).

### 4.11 Specificity of Fish in the Diseases Treated

Table 5 below matches the names of the fish species used with the diseases treated with them.

From this Table 5, we can note that some pathologies are treated with a single species of fish such as: rheumatism with Malapterurus electricus; dysmenorrhea with Gymnallabes typus; dental caries with Microctenopoma nanum; weakness and crying in infants with Clarias angolensis; enuresis with Doumea sp; umbilical hernia with Gymnallabes typus; placental retention with Alestes inferus; philter with Doumea sp; mental disorder with Phenacongrammus sp and finally sterility of the small cola with Clarias angolensis. In the rest of the cases, for the same disease, an association

of two or three species of fish is made. And according to our respondents, the most treated pathologies are: bronchitis, asthma, dysmenorrhea, rheumatism and epilepsy.

### 4.12 Method of Administration of Traditional Fish-Based Medicines

Traditional practitioners in the Kambundi-Nganga group use four modes of administration (oral, massage, bath and suppository) to treat their patients with medicines made from freshwater fish (Fig. 8). The most used mode of administration is the oral route with 59 citations or 62.8% (to treat bronchitis, asthma, hiccups, dysmenorrhea, epilepsy, tooth decay, enuresis, placental retention, secondary sterility, irregular contractions during childbirth, philter, heavy and long-lasting menstruation) followed respectively by massage with 23 citations or 24.5% (to treat rheumatism, ervthema, sterility of small cola, irregular contractions during childbirth, mental disorders, umbilical hernia, internal hernia and kwashiorkor), bath with 8 citations and 8.51% (to treat weakness and crying of infants) and suppository with 4 citations or 4.26% (to treat internal hernia).

Table 5. Association of diseases with fish used

Pathology	Caring fish	
Bronchitis	P. punctatus et C. ebriensis	
Rheumatism	Malapterurus electricus	
Internal hernia	P. punctatus, C. ebriensis, C. pachynema,	
	Phenocongrammus sp et Marcusenius sp	
Dysmenorrhea	Gymnallabes typus	
Secondary sterility	P. punctatus et C. ebriensis	
Irregular contractions	G. typus, A. inferus, Tilapia sp et Raiamas sp	
Dental caries	Microctenopoma nanum	
Asthma	P. punctatus, C. ebriensis, C. pachynema et C.	
	buthupogon	
Kwashiorkor	C. angolensis, C. ebriensis, Phenacongrammus sp et	
	Aphyosemion australe	
Accelerated or early contractions	G. typus et Mastacembelus niger	
Epilepsy	Raiamas sp et Aphyosemion australe	
Heavy and long-lasting periods	P. punctatus et G. typus	
Disseminated erythema	Marcusenius sp, P. obscura et A. australe	
Enuresis	Doumea sp	
Weakness and crying in infants	C. angolensis	
Ascites	G. typus et P. punctatus	
Mental disorders	Phenacongrammus sp	
Umbilical hernia	G. typus	
Hiccups	G. typus, Marcusenius sp, P. punctatus et C. ebriensis	
Placental retention	G. typus	
Leprosy	Phenacongrammus sp, Marcusenius sp, Tilapia sp et A.	
	australe	
Mycosis	Phenacongrammus sp, Marcusenius sp, Tilapia sp et A.	
	australe	
Philtre	Doumea sp	
Sterility of small cola	C. angolensis	

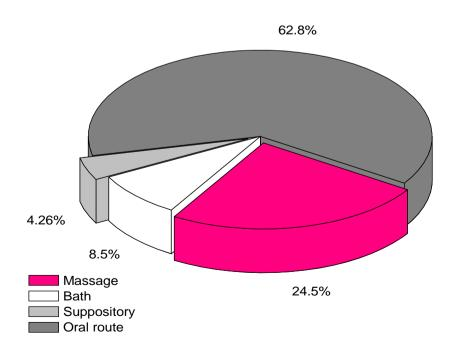


Fig. 8. Methods of administration of traditional fish medicines

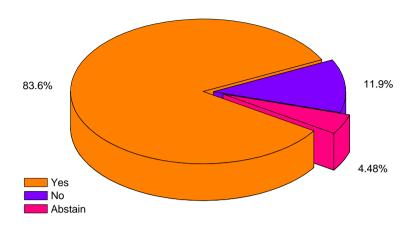


Fig. 9. Patients' testimonies on the effectiveness of traditional fish remedies

## 4.13 Testimony of the People on the Effectiveness of the Treatment with Fish

The testimonies of the people surveyed in relation to the effectiveness of the traditional treatment with fish show that 83.6% of the population think that the remedies administered by the traditional healers bring healing, but 11.9% think that there is no satisfaction and 4.4% of the respondents abstain (Fig. 9).

### 4.14 Contra-indications or Prohibitions to Consumption

Traditional healers recommend that patients who are undergoing treatment or who have received it should not consume the fish used to prepare the remedy for treatment, either for life or for a time. This position is supported by 56 respondents, or 88% of our sample. For some remedies this requirement does not count. This version is collected from 8 respondents, or 11.9%.

### 5. DISCUSSION

Fish is one of the most valuable food resources in both developed and developing countries. Not only that fish are the main source of protein with the highest protein content per gram and per calorie of all usual food products [20], but also, they render great services by contributing to the fight against diseases. This is what our research in the Kambundi-Nganga cluster revealed. In total, 17 species of fish are used in the composition of the medicines of the traditional practitioners of the said group to treat pathologies. These fish belong to 14 genera, 12 families and 8 orders. From the point of view of

relative abundance, the order *Siluriformes* was the most represented (46.5%) followed by the orders *Perciformes* and *Characiformes* (with 11.9% respectively). The orders *Osteoglossiformes*, *Channiformes*, *Cyprinodontiformes*, *Symbranchiformes* and *Cypriniformes* were represented at 5.94% each.

Indeed, fish oils (omega-3 fatty acids), vitamins and their mineral salts (calcium, phosphorus, iron, copper, fluorine, iodine and selenium) are used by modern medicine because the original proteins ichthyology allow cells to function properly and lead to their rapid renewal by successive mitoses. They are also very bioavailable because they are easily absorbed by the body. This explains the longevity of human life in fish consumers [36]. Elsewhere, traditional medicine uses the skin of some fish species such as Malapterurus electricus to heal wounds, and in Brazil, the skin of *Tilapia* to treat patients with burns. And other species such as Clariallabes and Distichodus sp are used to treat malnutrition [37].

In the present study, traditional healers in the Kambundi-Nganga group in the DRC treat 24 diseases with the 17 species of fish identified. They treat somatic as well as psychological pathologies such as rheumatism Malapterurus electricus; dysmenorrhea with Gymnallabes dental typus. caries with Microctenopoma nanum, placental retention with Alestes inferus; philtre with Doumea sp; mental disorders with *Phenacongrammus* sp; bronchitis and asthma with Parauchenoglanis punctatus, etc. It has been established that to treat a pathology, traditional practitioners of Kambundi-Nganga group use one or more species of fish. The frequency of use of all

species in traditional medicine in this group differs.

The fish species most frequently used in traditional pharmacopoeia in the Kambundi-Nganga group are Parauchenoglanis punctatus (31.3%), Clarias ebriensis (16.4%), Gymnallabes typus (16.4%) and Malapterurus electricus (12%). Regarding the method of learning therapeutic practice, the majority of traditional healers in the Kambundi-Nganga group, i.e. 49.3%, were initiated by masters, followed by those who benefited from a family inheritance. i.e. 46.3% and the minority of traditional healers or 4.48% initiated by divine inspiration. These results confirm the observations made by [9] in a study devoted to an ethnobotanical ecological study of plants used in traditional medicine in the Lukunga District of Kinshasa in the D.R. Congo. According to the results obtained by the latter, 20% of the respondents inherited the knowledge of medicinal plants from ancestors (revelation). 19% of respondents inherited this knowledge from their families, 18% of the respondents from books, 15% of the respondents from herbalists, 14% of the respondents from friends, 13% of the respondents have for therapeutic references themselves, and finally 1% of the respondents from vendors.

According to [38], the therapeutic practice of Traditional Pharmacopoeia is often characterized by analogy. And in the case of this study, the analogy is based on name and ethological approximation. This research revealed that traditional practitioners of the Kambundi-Nganga group also use nominal analogy to treat certain pathologies. This is the case of dental caries treated with the fish Microctenopoma nanum. In fact, dental caries in Kisuku is called Kibadi; and in the rivers of the grouping under study, a species of fish bearing the same name of Kibadi has been identified. Thus, in order to treat this pathology, traditional practitioners have made a correspondence between the disease and the fish bearing the same name. The second analogy raised by this investigation is the ethological connection. For this case, some examples are also retained: (1) Rapprochement between rheumatism and the fish Malapterurus electricus. Rheumatism is an acute or chronic disease characterized by pain in the muscles or joints. This disease condemns the individual not to freely use the target organs (the limbs), thus reducing the patient's movements [39]. In the Kisuku language, this disease is called

Nawelumuna. which means disarticulation. because it disarticulates the motor system of the individual affected by this disease, and the fish Malapterurus electricus (Nganzi in Kisuku) is said to be electric because it produces a discharge on any body that disturbs it [33,35]. For humans, this discharge creates a destabilizing effect on the joints like an electric current. In view of this ethological analogy, the traditional practitioners Kambundi-Nganga group felt that the Malapterurus electricus would serve as a favorable remedy for rheumatism. (2) The connection between asthma Parauchenoglanis punctatus (Kikhaka in Kisuku). Asthma is a disease of the bronchial tubes that manifests itself by intermittent breathing discomfort and suffocation. Hence the patient's breathing rhythm in case of an attack becomes very accelerated sometimes with opening of the mouth [40]. Parauchenoglanis punctatus on the other hand shows a similar behavior whenever it is placed outside its ecological niche. Thus, intense breathing is observed in this fish with opening of the opercules covering its gills [41]. These two fundamental aspects: rapid breathing opening of the gills have Parauchenoglanis punctatus an ideal candidate for alleviating asthma and bronchitis according to the traditional practitioners of the Kambundi-Nganga group. (3) Epilepsy and Raiamas sp (Musunza in Kisuku).

Epilepsy is a nervous disease characterized by generalized seizures with or without loss of consciousness, resulting from the sudden discharge of a brain nerve center [42]. For its part, the Raiamas sp is an indiscreet fish according to traditional healers, because it can be seen if it is present in a stream by its jumps or waves on the surface of the water. However, it is a fact that an epileptic in a seizure usually skips. This restless behavior has earned the Raiamas sp species a remedy for the care of epileptics. In traditional and modern pharmacopoeia, remedies based on plants or animals are prepared in various ways: decoction, infusion, cooking, fermentation [43]. Their modes of administration are also very varied: ingestion, scarification (for fractures and wounds, the healer being able to make an incision to deposit his preparation), undulation, poultice, friction, bath, spraying (the healer masticates and spits on the lesions), inhalation, insufflation (reserved for psychiatric pathologies), instillation (for ENT and eye pathologies) [9,44]. The same finding was noted in this study. The different remedies (except for umbilical hernia care) require the combination of

many other plant products. Their preparation is done by calcination, decoction and cooking. These drugs are administered by ingestion, by massage, by wearing it on the body, by bathing, by body contact (touch), by scarification, by anal route (suppository) and by fumigation. These different modes of preparation are in certain cases chosen according to the free will of traditional healers. The question of healing in traditional Suku medicine is dependent on the proxemics, which is the set of circumstances, events, times, places, words, positions, etc., that surround the treatment. And it is of strict observance [45]. This study in the Kambundi-Nganga group confirmed this reality.

### 6. CONCLUSION AND SUGGESTIONS

The objective of this study was to identify the different species of fish used in the traditional treatment of pathologies (ichthyotherapy) in the Kambundi-Nganga group in the Kwango province of DR Congo.

The results obtained showed that the traditional practitioners of this group know the fish that are used in the preparation of traditional medicines and use them in whole or in part to treat pathologies. Seventeen species of fish belonging to 14 genera, 12 families and 8 orders are used for this purpose. The order of *Siluriformes* offers an important ichthyotherapeutic diversity with 8 species, 5 genera and 4 families.

The species frequently used by traditional healers are: Parauchenoglanis punctatus (31.3%). Clarias ebriensis and Gymnallabes typus with respectively 16.4% and Malapterurus electricus (12%). A total of 24 diseases are treated with the identified fish. Common conditions treated with these fish are bronchitis, asthma, dysmenorrhea, epilepsy rheumatism. In preparing recipes, caregivers most often use the hard parts of fish such as bones (23%), head bones (24%), fins (19%) and scales (6%) and sometimes whole fish (15%). Prepared by calcination, decoction and cooking, the remedies are administered by ingestion, massage, wearing to the body, bathing, body contact, scarification, anal tract (suppository) and fumigation.

It is therefore desirable that extensive chemical and pharmacological studies be conducted to scientifically validate the use of these fish in ichthyotherapy and to identify the active principles or compounds of therapeutic value for each species. This would provide a new source

of raw material compounds to the modern pharmaceutical industry.

#### CONSENT

As per international standard or university standard, respondents' written consent has been collected and preserved by the author(s).

### **COMPETING INTERESTS**

Authors have declared that no competing interests exist.

#### **REFERENCES**

- 1. WHO. 2002-2005. Traditional medicine strategy. Disponible sur http://www.who.int/medicines/library/trm trateng.pdf.
- 2. Ngbolua KN, Rafatro H, Rakotoarimanana H, Urverg RS, Mudogo V, Mpiana PT, Tshibangu DST. Pharmacological screening of some traditionally-used antimalarial plants from the Democratic Republic of Congo compared to its ecological taxonomic equivalence in Madagascar. Int. J. Biol. Chem. Sci. 2011l5(5):1797-1804.
- Lubini AC. Les plantes utilisées en médicine traditionnelle par les Yansi de l'entre Kwilu-Kamtsha (Zaïre). Comptes rendus de la 12ème réunion plénière de l'AETFAT, Hamburg. 1990 ;23:1007–1020.
- Ngbolua KN, Benamambote BM, Mpiana PT, Muanda DM, Ekutsu EG, Tshibangu DST, Gbolo BZ, Muanyishay CL, Basosila NB, Bongo GN, Robijaona B. Ethnobotanical survey and ecological study of some medicinal plants species traditionally used in the District of Bas-Fleuve (Bas-Congo Province, Democratic Republic of Congo). Research Journal of Chemistry. 2013;1(2):1-10.
- Ngbolua KN, Ngunde-te-Ngunde S, Tshidibi DJ, Lengbiye ME, Mpiana PT, Ekutsu EG, Mbimbi MM, Gbolo BZ, Bongo NG, Gbiangbada N. Anti-sickling and antibacterial activities of extracts from a Congolese Diplopod (*Tachypodoiulus sp.*, Arthropoda). Journal of Advanced Botany and Zoology. 2014;1:3.
  - DOI: 10.5281/zenodo.913641.
- Mulwele NF, Ngbolua KN, Yung DM, Mpiana TP. Etudes ethnobotanique et écologique des plantes utilisées dans le

- traitement de la stérilité à Kenge et ses environs (province du Kwango, République Démocratique du Congo). International Journal of Innovation and Scientific Research. 2016;26:600–611.
- 7. Ngbolua KN. Evaluation de l'activité antidrépanocytaire et antipaludique de quelques taxons végétaux de la République démocratique du Congo et de Madagascar. Editions Universitaires Européennes, Riga: Latvia. ISBN: 978-613-8-46359-7; 2019.
- 8. Berg R, Raven P, Hassenzahl M. Environnement. De Boeck, Bruxelles. 2009;583.
- Ngbolua KN, Mandjo LB, Munsebi MJ, Masengo AC, Lengbiye ME, Asamboa SL, Konda KR, Dianzuangani LD, Ilumbe M, Nzudjom BA, Mukebayi K, Mpiana TP. Etudes ethnobotanique et ecologies des plantes utilisées en médecine traditionnelle dans le District de la Lukunga à Kinshasa (RD Congo). International Journal of Innovation and Scientific Research. 2016;26(2):612-633.
- 10. Ngbolua KN. Ethnobotanique quantitative: Approches méthodologiques pour l'évaluation et la valorisation du savoir endogène en régions tropicales. Editions Universitaires Européennes, Riga: Latvia, ISBN: 978-613-9-53635-1; 2020.
- Baelo P, Asimonyio JA, Gambalemoke S, Amundala N, Kiakenya R, Verheyen E, Laudisoit A, Ngbolua KN. Reproduction et structure des populations des Sciuridae (Rodentia, Mammalia) de la réserve forestière de Yoko (Ubundu, RD Congo). International Journal of Innovation and Scientific Research. 2016;235(2):428-442.
- 12. Kambale JK, Feza FM, Tsongo JM, Asimonyio JA, Mapeta S, Nshimba H, Gbolo BZ, Mpiana PT, Ngbolua KN. La filière bois-énergie et dégradation des écosystèmes forestiers en milieu périurbain: Enjeux et incidence sur les riverains de l'ile Mbiye à Kisangani (République Démocratique du Congo). International Journal of Innovation and Scientific Research. 2016;21(1):51-60.
- 13. Matthes H. Les poisons du Lac Tumba et de la région d'Ikela : Etude systématique et écologique. MRAC, Paris. 1964;204.
- Poll M, Gosse JP. Genera des poissons d'eau douce de l'Afrique. Classe des sciences. Académie Royale de Belgique. 1995;324.

- 15. Hanssens M, Vreven E, Snoeks J. The Ichthyofauna of the Lower Congo and the Pool Malebo: African fish and fisheries diversity and utilization. 4th International Conference of the Pan African Fish and Fisheries Association (PAFFA). Ethiopia. 2008:212.
- 16. Lusasi SW, Makiese MP, Kunonga NL, Munganga KC, Kavumbu MS, Pwema KV. Proportion de vente des poissons frais locaux et importés dans les marchés de Kinshasa en République Démocratique du Congo (cas des marchés de la Liberté de Masina et Central de Kinshasa). Journal of Applied Biosciences. 2019;141:14353–14363.

Available:

- https://dx.doi.org/10.4314/jab.v141i1.2
- 17. Lusasi SW, Manza RK, Bipendu MN, Kavumbu MS, Munganga KC, Gafuene NG, Pwema KV. Analysis of the ichtyological composition of smoked fish sold in the Liberté and Gambela markets in Kinshasa, Democratic Republic of Congo. Agriculture Science. 2020;2(2):69-79. Available:
  - https://doi.org/10.30560/as.v2n2p69.
- 18. Masua TB, Lusasi SW, Munganga KC, Wumba MP, Kavumbu MS, Pwema KV. Inventory of fresh fish marketed in the markets of Kinshasa in the Democratic Republic of Congo (case of the Gambela and Matete markets). International Journal of Applied Research. 2020;6(4):102-108.
- Micha JC. Etude des populations piscicoles de l'Ubangi et tentatives de sélection et d'adaptation de quelques espèces à l'étang de pisciculture. Nogentsur-Marne, France. 1973 :110.
- 20. FAO. La situation mondiale des pêches et de l'aquaculture. FAO, Rome, Italie. 2018;37.
- 21. Pwema KV, Mbomba BN, Kikala AE, Lusasi SW, Micha JC. Utilisation des Alevins des Schilbe mystus (Linnaeus, 1758) (Siluriformes: Schilbeidae) dans la lutte biologique contre les Larves de Moustiques. Congo Science. 2019a;7(1):83-86.
- 22. Starr C, Taggar TR. Biologie générale. L'unité et la diversité de la vie. Thomson, Quebec. 2006;847.
- Wamuini LS, Vreven E, Vandewalle P, Mutambue S, Snoeks J. Contribution à la connaissance de l'ichtyofaune de l'Inkisi au Bas-Congo (RD du Congo). Cybium. 2010;34(1):83-91.

- 24. Mbimbi MJJ. Biodiversité des poisons des bassins des rivières Kwilu et Lulua, sous affluent Sud de la rivière Kasaï (Région ichtyogéographique du Congo). Thèse de doctorat, Université de Kinshasa, R.D. Congo. 2013;180.
- 25. Pwema KV. Ecologie comparée de trois espèces de *Labeo (Cyprinidae)* du Pool Malebo, fleuve Congo. Mémoire de Diplôme d'Etude Complémentaire en écotechnologie des eaux continentales. FUND, Namur, Belgique. 2004;43.
- 26. Pwema KV. Ecologie alimentaire, reproduction et mode d'adaptation de cinq espèces de *Labeo* Cuvier, 1817 dans les milieux lentique et des rapides au Pool Malebo dans le fleuve. Thèse de doctorat, Université de Kinshasa, RD Congo. 2014;163.
- 27. Mbadu ZV. Biologie des espèces du genre Distichodus Muller et Troschl, 1845 (Distichodontidae, Pisces) du Pool Malebo (Fleuve Congo) en rapport avec les mécanismes d'exploitation de leurs niches trophiques. Thèse de doctorat, Université de Kinshasa, R.D. Congo. 2011;442.
- 28. Pwema KV, Mbomba BN, Lomema T, Micha JC. Modes d'adaptation de quatre espèces de Labeo (Pisces, Cyprinidae) pour occuper différentes niches écologiques au Pool Malebo du Fleuve Congo en République Démocratique du Congo. Tropicultura. 2019b;37(3). Available:
  - https://popups.uliege.be:443/2295-8010/index.php?id=1295.
- 29. Gbougouri GA. Co-valorisation des protéines et des lipides riche en lécithine et en acides gras polyinsaturés oméga-3 à partir des têtes de saumons par hydrolyse enzymatique. Thèse de Doctorat, Institut National Polytechnique de Lorraine, France. 2005;172.
- 30. Omasombo TJ. Kwango. Le Pays de bana lunda. Le cri, Turvuren. 2012;455.
- 31. Poll M. Recherches sur la faune ichthyologique de la région du Stanley Pool. Ann. Mus. Roy. Congo Belge, sér. 8, Sci. Zool. 1939a;71:75-174.
- 32. Poll M. Recherches écologiques sur la faune ichthyologique du Stanley-Pool *in* Symp. Franco-belge sur des Problèmes écologiques et éthologiques, Bruxelles, 15-18 Mai 1958. Ann. Soc. roy. Zool. Belg. 1939b;89(1):183-201.

- 33. Lévêque C, Paugy D, Teugels GG. Faune des poisons d'eaux douces et saumâtres de l'Afrique de l'Ouest. ORSTOM / MRAC, Paris, Faune tropicale. 1990 et 1992;28(1-2):526.
- 34. Mbega JD, Teugels GG. Guide de détermination des poisons du Bassin inférieur de l'Ogooué. Presse Universitaire de Namur, Belgique. 2003;165.
- Stiassny MLJ, Teugels GG, Hospins CD. Poissons d'eaux douces et saumâtres de basse Guinée, Ouest de l'Afrique centrale. IRD, MRAC, MNHN. Collection Faune et flore tropicale. 2007;1-2:863.
- 36. Jonkheere F. Le papyrus médical Chester Beatty. Ed. Fondation égyptologique Reine Elisabeth, Bruxelles. 1947;79.
- 37. McDonald M, Bart JC, Carapetis RJ. Acute rheumatic fever: a chink in the chain that links the heart to the throat? Lancet Infectious Diseases. 2004;4:240-245.
- Horde P. Asthme et Allergie » in L'asthme allergique "Pour les nuls". 1<sup>ere</sup> Edition. 2012:160-161.
- 39. Geerinckx T, Risch L, Vreven EJ, Adriaens D, Teugels GG, Verraes W. A systematic revision of the African catfish genus Parauchenoglanis (Siluriformes: Claroteidae). Journal of Natural Hystory. 2004;38:775–803.
- Plaussu JR. Épileptique et alors? Editions Chronique Sociale, collection « Comprendre les personnes », ISBN 978-2-36717-009-1; 2013.
- 41. Grosdemange AG. Oméga-3. OCL. 2010;17(4):219-222.
- 42. Vachon J. Médecine traditionnelle et médecine conventionnelle en Nouvelle Calédonie: Opignon des médecins généralistes du Territoire. Thèse de doctorat, Université Paul Sabatin Toulouse III. 2014;78.
- 43. Lamal F. Basuku et bayaka des districts Kwango-Kwilu au Congo. MRAC, Tervuren, Paris. 1965;319.
- 44. Al Sayed KM. Extraction, fractionnement et caractérisation des lipides polysaturés d'œufs de la truite arc-en-ciel (*Oncorhynchus mykis*). Thèse de doctorat, Institut National Polytechnique de Lorraine, France. 2007;158.
- 45. Connor WE. The importance of n-3 fatty in heal and diseasi. American Journal on Clinical Nutrition. 2000;71(1):1715-1780.

### **APPENDIX 1**

Survey	Sheet
--------	-------

1. Age:	I. Identity
1. Are you familiar with fish? Yes	Profession :      Are you a Tradipratician? YesNoNo
<ol> <li>What do you think their use is?</li> <li>Can you make a medicine with fish? Yes</li></ol>	II. Use of fish in the traditional pharmacopoeia
10. How do you prepare the products for each type of disease listed above?	<ol> <li>What do you think their use is?</li></ol>
	10. How do you prepare the products for each type of disease listed above?  11. What is the dose needed for each treatment?

© 2021 Kiamfu et al.; This is an Open Access article distributed under the terms of the Creative Commons Attribution License (http://creativecommons.org/licenses/by/4.0), which permits unrestricted use, distribution, and reproduction in any medium, provided the original work is properly cited.

Peer-review history:
The peer review history for this paper can be accessed here:
http://www.sdiarticle4.com/review-history/69455