

Asian Food Science Journal

21(1): 21-30, 2022; Article no.AFSJ.77877 ISSN: 2581-7752

## Effect of Storage Conditions on the Microbial and Proximate Composition of Bread Made From Wheat Flour and White Flour

Omorodion, Nnenna J. P. <sup>a\*</sup> and Oviwighoyovwe, Precious <sup>a</sup>

<sup>a</sup> Department of Microbiology, University of Port Harcourt, P.M.B. 5323, Rivers State, Nigeria.

#### Authors' contributions

This work was carried out in collaboration between both authors. Both authors read and approved the final manuscript.

#### Article Information

DOI: 10.9734/AFSJ/2022/v21i130397

#### **Open Peer Review History:**

This journal follows the Advanced Open Peer Review policy. Identity of the Reviewers, Editor(s) and additional Reviewers, peer review comments, different versions of the manuscript, comments of the editors, etc are available here: https://www.sdiarticle5.com/review-history/77877

Original Research Article

Received 05 November 2021 Accepted 10 January 2022 Published 12 January 2022

## ABSTRACT

Bread is one of the most consumed staple foods in the world. It is a good source of nutrients, such as carbohydrates, protein, and fat and micronutrients (minerals and vitamins) which are essential for human health. The aim of the research is to determine the effect of storage conditions on the microbial and physico-chemical composition of bread from wheat flour and white flour. The fresh samples (white and wheat bought from the super market) were cultured according to the standard microbiological procedures. The Total Heterotrophic Bacterial Count (THBC) of the fresh white flour bread sample (FB) obtained was 1.3×10<sup>4</sup>CFU/g (4.11logCFU/g) while that of Wheat bread (WB) sample was 1.2×10<sup>4</sup>CFU/g (4.00 logCFU/g). The total Staphylococcal Count (TSC) of the samples was recorded as  $4.9 \times 10^3$  CFU/g (3.69logCFU/g) which was higher in comparison to that of wheat bread with the count of 1.4×10<sup>3</sup>CFU/g (3.14logCFU/g). Decrease in THBC of wheat bread and white bread sample stored at refrigeration temperature as compared to the bread samples stored at ambient temperature in relation to the days of storage was observed. Refrigeration had little effect on the growth of fungi as observed in this study as the Total Heterotrophic Fungal count (THFC) of refrigerated white bread sample increased from 2.0×10<sup>3</sup>CFU/g (3.30logCFU/g) on the day 6 to 8.9×10<sup>3</sup>CFU/g (3.94logCFU/g) on the day 8. The microorganisms isolated were *Micrococcus* sp, Staphylococcus sp, Bacillus p, Aspergillus niger, A. flavus, Rhizopus sp, Mucor sp, Penicillium sp, Candida sp, and Saccharomyces of which Bacillus and Aspergillus where most occurring among bacteria and fungi respectively. The moisture content, crude lipid, crude protein of the white bread

<sup>\*</sup>Corresponding author: Email: nnenna.omorodion@uniport.edu.ng, nnennaomorodion@gmail.com;

sample were higher than those of wheat bread while the ash content, crude fiber and carbohydrate were higher in the wheat bread sample as compared to those of White bread sample. From the result obtained in the study, it was observed that refrigeration temperature was effective in the increase in shelf life of bread by the reduction in bacteria growth in bread thus, it can be recommended for the storage of bread.

Keywords: Bread; pathogen ambient temperature; refrigeration temperature.

## 1. INTRODUCTION

Bread is one of the most consumed staple foods in the world. It's origin dates back to the Neolithic era It is a good source of nutrients, such as protein. carbohvdrates. and and fat micronutrients (minerals and vitamins) which are essential for human health [1,2]. After rice, bread has become the second most widely consumed non indigenous food product after rice in Nigeria. It is consumed extensively in most homes, restaurants, and hotels. Flour from wheat has maior material been the raw in the production of bread [2]. The increase in bread consumption has been the result of a number of factors including urbanization and a growing population, a shift in food preferences towards snacks (biscuits, bread, etc.) and increased wealth tropical countries in [3].

According to Sibanda et al. [4] it is expected that demand for foods based on this cereal, such as bread, will increase by 2050. Unfortunately, wheat is a temperate crop that is not conducive to tropical areas because of soil and adverse weather conditions. As a result, the countries in these areas, most of which are in the process of development, are spending huge sums (25,000 billion CFA francs in 2011) on importing wheat [3].

Starch known as polysaccharides is the main component of wheat flour in higher amount. There are different kinds of flour used in cooking, they are; all-purpose flour, self-rising flour, and cake flour including bleached flour. Constituents such as protein and ash generally influence the end-use of flour also. The higher the protein content the harder and stronger the flour, and the more it will produce crusty or chewy breads. The important quality parameters for wheat flour performance are moisture, wet gluten, gluten index, ash, weevils count and flour microbiology [5]. White flour is a type of flour that made mainly from the endosperm only. A total of 57% of processed wheat flour is used in the baking and confectionery industry, 16% is used for domestic consumption, 17% for dough, 12% for cookies and 2% for the production of drugs, glue and animal feeding [5,6].

All microorganisms have a defined temperature range in which they grow, with a minimum, maximum, and optimum. An understanding of the interplay between time, temperature, and other intrinsic and extrinsic factors is crucial to selecting the proper storage conditions for a food product. Temperature has dramatic impact on both the generation time of an organism and its lag period. However, fresh bread has short shelf life, and numerous chemical and physical alterations, known as staling, occur during its storage period. The texture and flavor of fresh bread deteriorate rapidly, and as a result, it loses freshness and crispiness, while crumb its firmness and it's rigidity increase. Overtime as a result of this deterioration, the pleasant bread flavour disappears, and a stale taste can be observed. These preservation problems have required advanced technology for longer stable dough storage. Freezing is advantageous processing system to preserve the quality of dough and bread [7].

Storage temperatures significantly influence on the moisture contents and other phyico-chemical parameters of wheat flour during storage which might result in the changes in the quality of bread [8]. Temperature is an important factor that influences the growth of microorganisms and as such, determines the shelf-life of food including staple food such as bread. Low temperature results in the reduction in water activity needed for growth of deteriorating microorganisms [7].

The aim of the research is to determine the effect of storage conditions on the microbial and physico-chemical composition of bread from wheat flour and white flour. Shelf-life of food (especially staple like bread) is an important condition to be considered in the quality of food as it helps to ascertain the length of time after production and packaging during which food retains a required level of quality at certain condition, this in turn determine the quantity of food to be bought or prepared.

#### 2. MATERIALS AND METHODS

#### 2.1 Sample Site / Sample Collection

Freshly prepared loaves of white and wheat bread were purchased from Market square supermarket at Choba junction, Obio/Akpor Local Government Area (4°53'54''54N, 6°54''E). The samples were transported aseptically and immediately to the laboratory for analysis. The samples were aseptically shared into different zip-lock bags and labelled according as RWB, RFB, AFB, AWB. RWB and RFB samples were stored in the refrigerator at 4°C were AFB and AWB were stored at ambient temperature.

## 2.2 Sample Preparation

The samples (white and wheat bread) were stored at two different temperature, ambient temperature ( $28-30^{\circ}C$ ) and refrigeration temperature ( $4^{\circ}C$ ) and monitored for microbial load for the period of eight days (day 0, day 2, day 4, day 6 and day 8) to determine the effect of storage conditions on the microbial quality of the samples in relation to days of storage.

## 2.3 Microbial Analysis of the Samples

The total mesophilic bacteria and fungi of the sample were analysed by weighing 10g of the samples (bread) into 90ml of 1% sterile peptone water (diluents). Serial dilution was carried out aseptically using sterile pipette. After dilution, aliquot (0.1ml) of the diluted samples were cultured on different media (MacConkey, NA, PDA and MSA) using sterile hockey stick. The cultured plates were incubated aerobically at 35°C (for MacConkey, NA and MSA) for 24hours and at 28-30°C (for PDA) for 48hours. This analysis was repeated for the samples (white and wheat bread) stored at the ambient and refrigerated temperature temperature for five days (day 0, day 2, day 4, day 6 and day 8).

After culture incubation, the Total Heterotrophic count of the bacteria and fungi were determined by counting the colonial growth on the cultured plates and the CFU/MI (colony forming unit) were calculated. The different isolates of the cultures were purified by streaking the bacterial isolates on the freshly prepared nutrient agar plates based on their different cultural morphological characteristics and incubated at 37°C for 24 hours to obtain pure cultures of the isolates. Based on the cultural morphology (macroscopy), fungal isolates the were subculture on freshly prepared PDA plates and incubated for 30°C for 48-72 hours. Different biochemical tests carried out in the research to determine identify the isolated bacteria were; methyl red- Voges Proskauer (MRVP) test, sugar fermentation tests, catalase, indole, production test, test for hydrogen sulphide and gas production, citrate utilization test.

The fungal microscopy of the fungal isolates was determined. to appreciate the microscopic feature of the fungi isolated, lactophenol cotton blue was dropped on a clean glass slide, little growth of the fungus was removed with a sterile inoculating needle, and the preparation was covered with a clean coverslip and examined under the microscope with x10 magnification.

## 2.4 Proximate Analysis

Proximate composition of the whole wheat and the white bread samples were determined using Mongi et al. [9] methods. Moisture content (% MC) was determined by drying samples in an oven at 105°C for 24 hours. Crude protein percentage (% CP) was determined by Kjeldahl method and the percentage nitrogen obtained was used to calculate the % CP using the relationship: % CP = % N X 6.25. Percentage ash (%) was determined by the method of AOAC [10] it was determined by incinerating the samples in a muffle furnace at 550°C for four hours. The ash was cooled in a desiccator and weighed. Crude fibre percentage (% CF) was determined by dilute acid and alkali hydrolysis AOAC [10] method and the Carbohydrate was calculated by estimation by difference [10].

## 2.5 Statistical analysis

All analysis was done in duplicates for each of the samples, and data were reported for duplicate analyses of the same extract. All statistical analyses were carried out using analysis of variance (ANOVA). Significance of the differences was ascribed at the 0.05 level for ANOVA.

#### 3. RESULTS

# Table 1. Microbial counts of the fresh bread samples (Wheat bread and Flour bread) on the first day (Day 0)

	Samples	Dilution	Count	CFU/g	Log CFU/g
THBC	FB	10 <sup>-2</sup>	13	1.3×10⁴	4.11
	WB	10 <sup>-2</sup>	12	1.2×10⁴	4.00
Total Coliform	FB	10 <sup>-1</sup>	Nil	Nil	Nil
	WB	10 <sup>-1</sup>	Nil	Nil	Nil
Total Staphylococcal Count	FB	10 <sup>-1</sup>	49	4.9×10 <sup>3</sup>	3.69
	WB	10 <sup>-1</sup>	14	1.4×10 <sup>3</sup>	3.14
THFC	FB	10 <sup>-1</sup>	Nil	Nil	Nil
	WB	10 <sup>-1</sup>	Nil	Nil	Nil

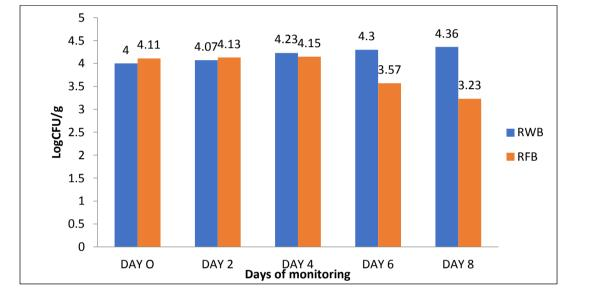


Fig. 1. Total Viable Count of the samples, White bread (RFB) and Wheat bread (RFW) at refrigeration temperature in relation to the days of monitoring

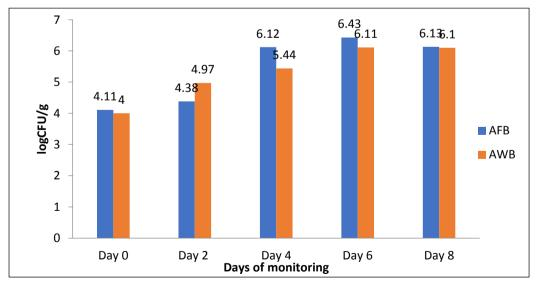


Fig. 2. Total Viable Count of the samples, White bread (RmFB) and Wheat bread (RmFW) at ambient temperature in relation to the days of monitoring

Nnenna and Precious; AFSJ, 21(1): 21-30, 2022; Article no.AFSJ.77877

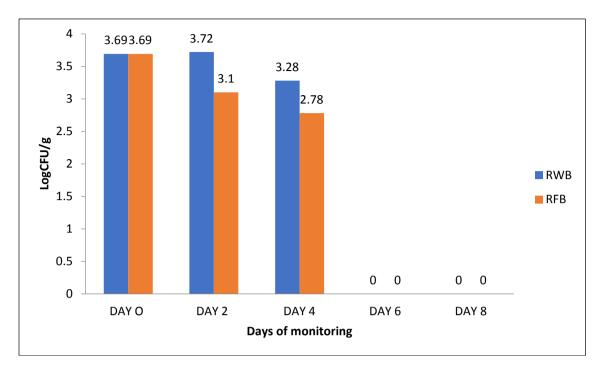


Fig. 3. Staphylococcal Counts of the White bread (RFB) and Wheat bread (RFB) samples at refrigeration temperature in relation to the days of monitoring

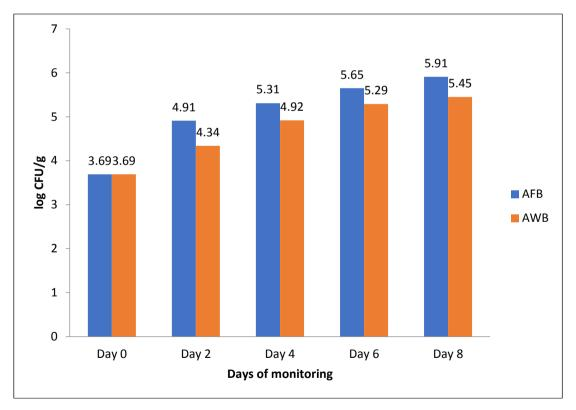


Fig. 4. Staphylococcal Counts of the White bread (RmFB) and Wheat bread (RmFB) samples at ambient temperature in relation to the days of monitoring

Nnenna and Precious; AFSJ, 21(1): 21-30, 2022; Article no.AFSJ.77877

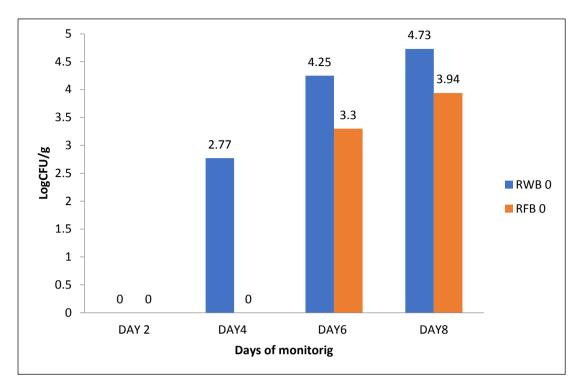
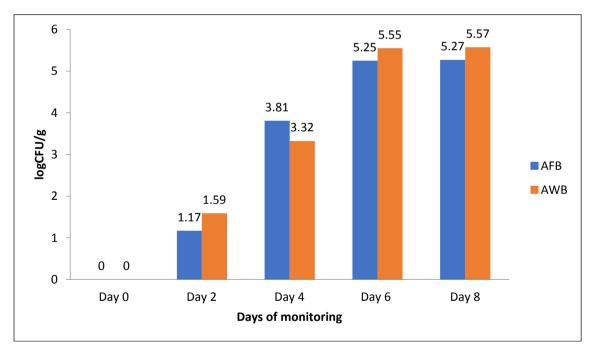


Fig. 5. Total Heterotrophic Fungal Counts of the White bread (RFB) and Wheat bread (RWB) samples at refrigeration temperature in relation to the days of monitoring



# Fig. 6:Total Heterotrophic Fungal Counts of the White bread (RmFB) and Wheat bread (RmWB) samples at ambient temperature in relation to the days of monitoring

#### 4. DISCUSSION

The microbial analysis of the fresh sample (as shown in Table 1) revealed the total

heterotrophic bacterial count ranged from  $1.2 \times 10^4$  CFU/g (4.00log CFU/g) to  $1.3 \times 10^4$  CFU/g (4.11logCFU/g) with white bread sample significantly higher in heterotrophic bacterial

count than the wheat sample (p<0.05). The total Staphylococcal counts of  $4.9 \times 10^{3}$  CFU/a (3.69logCFU/a) for white bread and 1.4×10<sup>3</sup>CFU/g (3.14logCFU/g) of wheat sample were also obtained from the fresh samples. The heterotrophic bacteria count of the samples is in contrast to the findings of Ijah et al. [2] in which there was higher count of heterotrophic bacteria. No count of coliform and fungi was observed in the fresh samples. The microbial count of heterotrophic bacteria and staphylococcus obtained in the fresh sample of bread is above

the limit set by the standard organisation of Nigeria which states that the count of aerobic bacteria must not exceed 100CFU/g but was within the expectation of the governing body in terms of coliforms presence which was absent from the samples, thus the fresh white and wheat bread sample was safe for consumption as a result of the absent of faecal contamination. The higher bacterial count in white bread sample might be as a result of higher moisture content compared to the wheat sample [11].

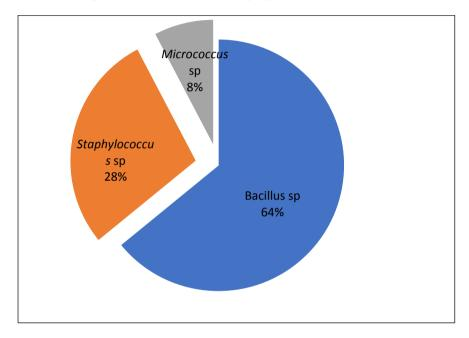


Fig. 7. Percentage occurrence of the bacteria identified from the various samples

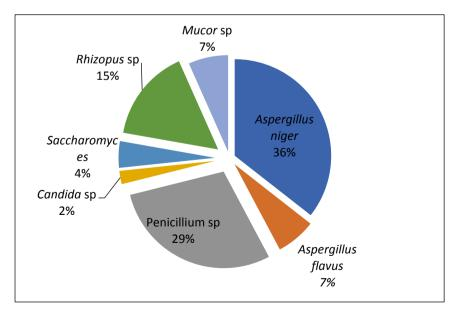


Fig. 8. Percentage occurrence of the fungi identified from the various samples

Sample	Moisture content %	Ash (%)	Crude Lipid (%)	Crude fibre (%)	Crude Protein (%)	Carbohydrate (%)
White bread	8.26	0.89	1.34	1.05	12.96	75.5
Wheat bread	6.83	1.18	1.02	3.94	9.4	77.61

 Table 2. Mean Proximate composition of the Bread samples

To assess the microbial stability of the bread samples under two storage condition (ambient temperature and refrigeration temperature), microbial count and isolation technique was employed on day 2, day 4, day 6 and day8. The Total Heterotrophic Bacterial Count (THBC) (as presented in Fig. 1) shows reduced bacterial growth in refrigerated white bread sample from day 2 to day 8 in which there was very slow or little increase in bacterial count in relation to the storage time in the cold storage condition. For the sample of wheat bread at refrigerated temperature, there was declined in the bacterial growth after the day 4 compared to the bacterial growth in white bread which increased but at a reduced rate. As shown in Fig. 2, increased in heterotrophic bacteria was observed in both samples stored at ambient temperature although white bread sample showed a significant higher count (p<0.05) which might have been as a result of their higher moisture content and The reduced protein content. count of heterotrophic bacterial in refrigerated samples may be as a result of reduction in the amount of water activities thus, increase in their shelf-life of bread can be attained at refrigeration temperature. Moisture is a very important facture in the keeping the quality of bread and higher moisture content may therefore reduce the shelflife in bread [12]. No growth count of coliform was observed during the monitored storage period. This is similar to the report by Alpers et al., (2021) in which there was no coliform present in the microbial analysis of bread.

Fig. 3 and Fig. 4 shows the staphylococcal count at both refrigeration and ambient temperature respectively. The staphylococcal count in relation to storage time showed a reduced growth count in refrigerated bread samples of wheat and white bread that is to infer that the staphylococcal count reduced with longer time in cold storage temperature. When considering growth rate of microbial pathogens, time and temperature are integral and must be considered together. Increases in storage and/or display temperature will decrease the shelf life of refrigerated foods since the higher the temperature, the more permissive conditions are for growth [13]. The total heterotrophic fungi count of the at ambient temperature samples stored increased exponentially from day 2 to day 6 and day 8 where reduced growth was observed (as shown in Fig. 5) and the fungi count were higher in wheat bread stored at ambient temperature compared to the white bread (as shown in Fig. 6). No total heterotrophic fungi were observed from the day 2 and 4 for refrigerated wheat bread and refrigerated white sample respectively and an increased was observed on day 6 before gradual increased growth count was observed on the day 8 for both refrigerated samples. The exponential growth of fungi in the refrigerated samples could be because moulds are much more tolerant to cold than heat and may also be as a result of the ability of mould to occur in reduced water activities [13].

The bacterial isolated from the samples are Micrococcus sp, Staphylococcus sp and Bacillus sp of which Bacillus sp was the most occurring bacteria isolated (as shown in Fig. 7). These bacteria as similar to those isolated from ljah et al. [2] from the microbial analysis of bread. Bacillus occurred predominantly up to the day 8 when other bacteria were reduced or absent in both refrigerated sample and sample at ambient temperature. Bacillus sp form spores which enable the bacteria to survive unfavourable conditions like hot and cold temperature. Spoilage organisms are heat-resistant spores of bacteria belonging to Bacillus genera, which survive the baking process. Members of the Bacillus genus that bring about bacterial spoilage of bread are known as rope. This is of major economic concern to the baking industry. Ropiness, which is the most important spoilage of bread after moldiness, occurs particularly in summer when the climatic conditions favor the growth of bacteria. It is mainly caused by Bacillus subtilis but Bacillus licheniformis, Bacillus megaterium and Bacillus cereus have also been associated with ropy bread. Most important rope formers are B. subtilis, B. licheniformis and B. mesentericus [14]. Staphylococcus species are widely distributed in the environment and occur on the skin and nostrils of human from where the organisms

can contaminate food through cross contamination.

The fungi isolated in the course of the study were Aspergillus niger, A. flavus, Rhizopus sp, Mucor sp, Penicillium sp, Candida sp, Saccharomyces. Aspergillus had the highest percentage of occurrence than other fungi isolated (as presented in Fig. 8). This is in line with the report of Dantyan and Nwokwu [15]. Mold growth even occur in refrigerators, because molds are much more tolerant to cold than heat. Molds can grow at reduced water activities and can be a problem in improperly processed dry and semi-dry fermented products. Molds, such as Aspergillus, Rhizopus, and Penicillium, are responsible for the spoilage of bread [13].

The chemical composition of white and wheat flour bread samples was determined as represented in Table 2 showed that white bread had 8.26% moisture content. 0.89% ash content. 1.43% crude lipid, 1.05% crude fibre, 12.96% crude protein and 75.5% carbohydrate while the wheat bread had 6.83% moisture content. 1.18% ash content, 1.02% crude lipid, 3.94% crude protein and 77.61% carbohydrate. The white bread sample contained higher amount of moisture content, crude lipid than wheat bread as analysed. Also, the wheat-bread sample was hiah in ash content. crude fiber and carbohydrate. The wheat bread sample was high in dietary fibre (3.94%) compared to those of white bread (1.05%). This is similar to the report by Bae et al. [10] and Ijah et al. [2]. The high value of fibre in wheat bread sample might arise from the fact that whole grain wheat used in wheat four includes fractions of germs and brans that are removed during the milling process of white wheat flour [10]. Moisture content and crude protein of white bread sample was higher than that recorded in wheat bread sample contrary to the report by Bae et al. [10] where wheat flour produce higher moisture content. Wheat bread sample produced higher carbohydrate content compared to white bread sample thus wheat bread should produce more calories of energy compared to white bread which is in line with the report of liah et al. [2]. Where wheat flour produced more carbohydrate content.

## **5. CONCLUSION**

From the results it is apparent that humidity and temperature are important factors to be considered in microbial shelf life of bread.

Reducing the temperature to refrigerated temperatures was shown to be able to decelerate the growth rate of spoilage microorganisms in bread. Consequently, both factors should be considered when designing suitable storage methods for bread. From the result of the study, it will be advised that bread not completely consumed after opening should be stored at refrigeration temperature to inhibit or reduce the growth of spoilage and possible pathogenic microorganisms as cold temperature was seen to be effective in the increase in shelf life of bread by the reduction in bacteria growth in bread although not completely effective in the reduction of fungal growth thus, storage of bread at ambient temperature for a long time should be discouraged to reduce microbial contamination.

#### ACKNOWLEDGEMENT

We are grateful to University of Port Harcourt Rivers State Nigeria. Department of Microbiology for the use of the Food Microbiology Research Laboratory.

#### **COMPETING INTERESTS**

Authors have declared that no competing interests exist.

#### REFERENCES

- Oluwajoba SO, Malomo O, Ogunmoyela, OAB, Dudu OEO, Odeyemi A. Microbiological and nutritional quality of warankashi enriched bread. Journal of Microbiology, Biotechnology and Food Sciences. 2012;2:42–68.
- Ijah UJ, Auta HS, Aduloju MO, Aransiolo SA. Microbiological Nutritional and Sensory Quality of Bread Produced from Wheat and Potato Flour Blends. International Journal of Food Science. 2014;10:24-30.
- 3. Badje DS, Soro D, Yeo MA, Koffi EK. Physico-chemical, Functional and Sensory Properties of Composite Bread Prepaid from Wheat and Defaulted Cashew (*Anacardium occidentate L.*) Kernel Flour. International Journal of Environmental and Agriculture Research. 2018;4(4):88-92.
- Sibanda T, Ncube T, Ngoromani N., Rheological Properties and Bread Making Quality of White Grain Sorghum-Wheat Flour Composites. International Journal of Food Science and Nutrition Engineering. 2015;5(4):176-182.

- Sabaragamuwa K, Fernando KMC, Sparke DL. Nitrogen uptake utilization and use efficiency of different wheat species. University Journal. 2018; 18(1):55-65.
- 6. Chang YK, Ferrari MC. A study on the methods used for wheat flour analysis and wheat gluten quality. Food Science and Technology. 2014;34(2):235-242.
- Ribotta PD, Perez GT, Leon AE, Anon MC. Effect of emulsifier and guar gum on microstructural, rheological and baking performance of frozen bread dough. Food Hydrocolloids. 2004;18(2):305-313.
- Saranji P, Geetha M. Microbial Spoilage of Bakery products and its Control by Preservatives. International Journal of Pharmaceutical and Biological Archives. 2012;3(1):38-48.
- Mongi RJ, Ndabikunze BK, Chove BE. Mamiro P, Ruhembe CC, Ntwenya JG. Proximate composition, bread characteristics and sensory evaluation of cocoyam-wheat composite breads. African Journal of Food, Agriculture, Nutrition and Development. 2011;11(7):5586-5599.
- 10. Bae W, Lee B, Hou GG, Lee S. Physicochemical characterization of whole Grain wheat flour in frozen dough system for bakery technology. Journal of Cereal Science. 2014;60:520-525.

- 11. Willey JM, Sherwood L, Woolverton CJ, Prescott LM, Willey JM. Prescott's Microbiology. New York: McGraw-Hill 10<sup>th</sup> edition. 2011;188-191.
- Alpers I, Kerpes R, Friolli M, Nobis A, Hoi KI, Bach A, Jekle M, Beckers T. Impact of Storing Condition on Staling and Spoilage Behaviour of Bread and Their Contribution to Prevent Food Waste. Journal of food microbiology. 2021;10:76-81.
- 13. Moral U, Nagar P, Maan S, Kaur K. A Growth of Different Types of Microorganisms, Intrinsic and Extrinsic Factors of Microorganisms and Their Effect in Food: Α Review. of International Journal Current Microbiology and Applied Science. 2017; 6(1):290-298
- Ybar A, Cetinkaya F, Soyutemiz GE. Detection of rope-producing Bacillus in bread and identifi cation of isolates to species level by Vitek 2 System. Journal of Biological and Environmental Sciences. 2012;6:243–248.
- Dantyan SY, Nwokwu OE. Enumeration of microorganisms associated with the different stages of bread production in FUTMIN bakery, Nigeria. International Research Journal of Pharmacy. 2011;2: (7):88–91.

© 2022 Nnenna and Precious; This is an Open Access article distributed under the terms of the Creative Commons Attribution License (http://creativecommons.org/licenses/by/4.0), which permits unrestricted use, distribution, and reproduction in any medium, provided the original work is properly cited.

> Peer-review history: The peer review history for this paper can be accessed here: https://www.sdiarticle5.com/review-history/77877