

International Research Journal of Pure & Applied Chemistry 12(2): 1-7, 2016, Article no.IRJPAC.26179 ISSN: 2231-3443, NLM ID: 101647669



SCIENCEDOMAIN international www.sciencedomain.org

# Kinetics of the Sorption of Copper (II) Phthalocyanine Tetrasulfonic Sodium Acid (Cupc) Dye onto Titanium Dioxide

Nathaniel Bahago<sup>1,2\*</sup>, Yilleng Moses Titus<sup>1</sup> and Mary Gojeh<sup>1</sup>

<sup>1</sup>Department of Chemistry, Kaduna State University, P.M.B 2339, Kaduna, Nigeria. <sup>2</sup>School of Chemistry, Bangor University, Bangor, UK.

## Authors' contributions

This work was carried out in collaboration between all authors. Author NB designed the study and wrote the protocol. Author YMT preformed the statistical analysis, managed the literature search and wrote the first draft of the manuscript with assistance from author MG. All authors read and approved the final manuscript.

## Article Information

DOI: 10.9734/IRJPAC/2016/26179 <u>Editor(s):</u> (1) Li Cai, Department of Chemistry, University of South Carolina Salkehatchie, USA. <u>Reviewers:</u> (1) P. N. Palanisamy, Kongu Engineering College, Perundurai, Tamilnadu, India. (2) Sinem Gokturk, Marmara University, Istanbul, Turkey. Complete Peer review History: <u>http://sciencedomain.org/review-history/15298</u>

**Original Research Article** 

Received 4<sup>th</sup> April 2016 Accepted 10<sup>th</sup> May 2016 Published 7<sup>th</sup> July 2016

# ABSTRACT

Sorption studies of copper (II) phthalocyanine tetrasulfonic sodium acid (CuPc) was done using a batch method with  $TiO_2$  powder as the adsorbent, and several variables such as initial concentration of the dye, contact time and  $TiO_2$  loading was determined. The sorption data were analysed using first order and second order kinetics, and the sorption studies were found to be second order kinetics. The data were also fitted to Langmuir and Freundlich isotherms and the equilibrium data fitted very well to Freundlich isotherm. The amount of  $TiO_2$  powder needed to remove CuPc dye from solution was also studied and it was observed that 19.86 mg g<sup>-1</sup> of CuPc was adsorbed.

Keywords: Kinetics; CuPc; dyes; titanium dioxide; sorption.

# **1. INTRODUCTION**

The protection of the environment against deforestation, global warming and pollution has

become of great concern over the past decades. Annually,  $7 \times 10^5$  tons of dyestuffs are produced from over 100,000 types of dye. These are used by many industries including textile, cosmetics,

\*Corresponding author: E-mail: atamasnat@yahoo.com, yilleng56@gmail.com;

paper, leather, drugs and food industries [1]. The removal of dye from the environment is of concern because this is a source of water pollution and some dyes can be harmful. The treatment of water polluted with dyes is difficult due to the complexity of the methods used, which include biological treatment, coagulation, floatation, adsorption, oxidation and hyper filtration [2]. Among the methods mentioned above, sorption shows promise for the removal of colour from industrial waste.

However, this method is not always cost effective because of the chemicals required to activate the adsorbent. Hence the search for cheaper ways of removing colour effluent from the environment is ongoing. Phthalocyanines have an interesting characteristic because of their bright colours and chemical stability.

Titanium dioxide is nontoxic and stable and can have a high surface area. Hence it can be used as adsorbents [3], catalyst supports, filters, coatings, photoconductors, photocatalyst [4] and dielectric materials. It also has the potential to be used for environmental purification, decomposition of toxic gases and in the generation of hydrogen gas [5], by comparison TiO<sub>2</sub> is cheap and can be reused, several dyes like methylene blue, Remazoll blue R and Orange G have been reported to degrade in TiO<sub>2</sub> [6]. In a recent research by Holliman et al. [7], the sorption kinetics of Direct Red 23 dye, were studied using TiO<sub>2</sub> powders. However sulfonated copper phthalocyanine is water soluble and is a very stable compound. Hence the absorption of the dye is of great concern.

In this study, titanium dioxide was used for the uptake and adsorption kinetics of copper (II) phthalocyanine tetrasulfonic sodium acid (CuPc). This is pertinent because a better understanding of sorption of dyes using metal oxides can also be used to increase the efficiency of dye sensitized solar cells which is a clean source of energy.

# 2. MATERIALS AND METHODS

# 2.1 Reagents

All the reagents used for the experiment are of analytical grade and were supplied by Sigma-Aldrich UK except where stated. Deionised water was supplied by the School of Chemistry Bangor University.

## 2.2 Effect of Adsorbent Concentration

0.005 g, 0.010 g, 0.015 g, 0.020 g and 0.025 g of  $TiO_2$  P25 powder were measured using an analytical weighing balance and they were transferred into a vial, after which 20 ml of the dye solution with an initial concentration of 70 mg L<sup>-1</sup> of the CuPc dye were added to each vial and sealed. The solutions were placed on shaker and the speed of the shaker was adjusted to 400 rpm and allowed for 120 minutes in order to attain equilibrium. The experiment was done at room temperature (25°C). After equilibration each sample were transferred into a 2 ml centrifuge tube (Fisher) and centrifuged for 10 minutes. The absorbance of the supernatant dye solution was analysed with a UV-UNICAM machine.

## 2.3 Sorption Equilibrium

0.02 g of TiO<sub>2</sub> powder in each case was transferred into six different vials, after which 20ml of six different initial concentrations of the dye [20 mg L<sup>-1</sup>, 30 mg L<sup>-1</sup>, 40 mg L<sup>-1</sup>, 50 mg L<sup>-1</sup>, 60 mg L<sup>-1</sup> and 70 mg L<sup>-1</sup>] were added to each vial containing the TiO<sub>2</sub> powder. The resulting solution were placed on a shaker and allowed to shake for 120 minutes at a speed of 400 rpm in order to attain equilibrium. The resulting dye solution was transferred into a 1cm cuvette with a micropipette and the final absorbance was measured using a Lambda 35 UV/VIS spectrometer machine manufactured by Perkin Elmer.

# **2.4 Kinetics Studies**

The kinetics study was carried out using 20 ml volume of the CuPc with a concentration of 30 mg L<sup>-1</sup>, 50 mg L<sup>-1</sup> or 70 mg L<sup>-1</sup>. These were transferred into a vial containing 0.02 g each of TiO<sub>2</sub> powder. The resulting TiO<sub>2</sub>/dye solutions were placed on shaker at a speed of 400 rpm and at room temperature [25°C ±3]. Each solution of the different dye concentrations were withdrawn after 5, 20, 30, 40, 50, 60 and 120 minutes, the samples were then centrifuged for 10 minutes at a speed of 1,200 rpm and the solution were measured using a UV- UNICAM spectrometer.

## 3. RESULTS AND DISCUSSION

## 3.1 Effect of Adsorbent Concentration

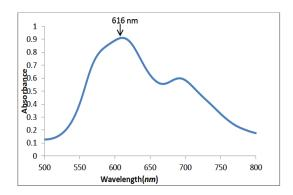
The relationship of varying the mass of  $TiO_2$  with a given concentration of CuPc dye (70 mg L<sup>-1</sup>)

was correlated. Table 1 shows the entire dye uptake. The percentage of dye removal and amount of dye adsorbed were calculated as using Equation 1.0 as shown below.

$$q_e = \left(\frac{C_i - C_f}{m}\right) x v \tag{1}$$

 $q_e$  = Amount of dye adsorbed  $C_i$  = initial concentration of the dye  $C_f$  = final concentration of the dye v = volume of the dye in liters (L) m = mass of adsorbent (TiO<sub>2</sub>) in g

The UV spectrum in Fig. 1 shows that the absorption peak of CuPc in UV spectrum is 616 nm



#### Fig. 1. The UV spectrum of CuPc dye showing maximum absorption at 616 nm

A close observation of the figure indicates that the amount of the dye adsorbed depends on the amount of the adsorbent used. When the mass of the adsorbent was changed from, 0.005 g to 0.030 g, the percentage of dye removal increases from 63.34% to 93.48%, while Fig. 2 shows the amount of the dye adsorbed decreases from 180.14 mg  $g^{-1}$  to 43.62 mg  $g^{-1}$ . At

a high ratio of TiO<sub>2</sub> powder to dye concentration, there is larger amount of CuPc dye adsorbed onto the TiO<sub>2</sub> powder surface, which makes the concentration of the dye lower in the solution, than when a higher amount of the TiO<sub>2</sub> powder is used. This is due to the fact that a given amount of TiO<sub>2</sub> can adsorb a fixed amount of dyes due to increase in active sites. It also explains why the amount of dye absorbs increases as the amount of adsorbent increases. This trend continues until the maximum amount of adsorbent required is used. The decrease in the amount of CuPc dye absorbed in mg g<sup>-1</sup> with an increasing amount of TiO<sub>2</sub> powder is explained as a result of concentration difference between the dve concentration in the solution and the dye concentration on the surface of the TiO<sub>2</sub> powder. Therefore with an increase in the amount of adsorbent used proportion of surface sites decreases. V.K Garg et al. [8] reported a similar result of 59.6% to 99.8% increase in percentage of malachite green dye adsorbed on saw dust activated with sulphuric acid when the adsorbent was increased from 0.2 to 1.0 g /100 ml with 250 mg  $L^{-1}$  dye concentration after equilibrium time.

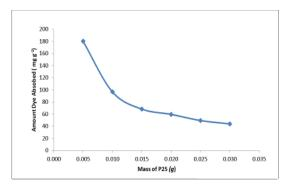


Fig. 2. The Effect on the mass of adsorbent used on the amount of dye absorbed CuPc

Table 1. Showing effect of adsorbent mass at an initial dye concentration of 70 mg L <sup>-1</sup> and a
volume of 20 ml

Mass of TiO <sub>2</sub> (g)	Average absorbance	Standard error	Final concentrat ion of dye (mg L <sup>-1</sup> )	% of dye removal	Standard error (%)	amount absorbed (qe) (mg g <sup>-1</sup> )
0.005	0.5243	±0.00042	24.964	64.34	±0.020	180.14
0.010	0.4551	±0.00019	21.673	69.04	±0.009	96.65
0.015	0.3962	±0.00040	18.866	73.05	±0.019	68.18
0.020	0.2233	±0.00007	10.633	84.81	±0.003	59.37
0.025	0.1768	±0.00014	8.418	87.97	±0.007	49.27
0.030	0.0959	±0.00002	4.565	93.48	±0.001	43.62

## 3.2 Sorption Equilibrium

The adsorption equilibrium was analysed using Langmuir and Freundlich isotherm equations. The equations for the two isotherms are shown in the equation below

$$\frac{c_e}{q_e} = \frac{1}{Qb} + \frac{c_e}{Q}$$
(Langmuir equation) (2)

 $\log_{q_e} = \log K_f + \frac{1}{n} (\log C_e)$ (Freundlich equation)
(3)

Where

 $Ce = Concentration of the dye at equilibrium in mg L^{-1}$ 

qe = Amount of dye absorbed onto the adsorbent mg g<sup>-1</sup>

Q and b = Langmuir constants,  $K_f$  and 1/n = Freundlich constant and a measure of adsorption capacity respectively

The equilibrium data are better represented by the Freundlich isotherm equation when compared to the Langmuir isotherm as shown in Figs. 3 and 4. The sorption equilibrium data gives a correlation coefficient of 0.91 and 0.52 for Freundlich and Langmuir isotherm respectively. The value of n [1.10] from Table 2 it shows that there is less interaction between the CuPc molecule and the TiO<sub>2</sub> this could be attributed to the large structure of the dye used in the sorption studies.

However using Langmuir equation the maximum amount of dye that was adsorbed onto CuPc is 34 mg g<sup>-1</sup> can be deduced from the value of Q as shown in Table 2. The essential characteristics of Langmuir isotherm can be expressed by a dimensionless constant known as equilibrium parameter.

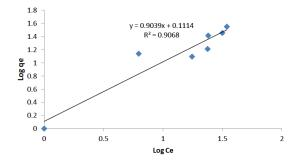


Fig. 3. Freundlich curve of  $TiO_2$  sorption of CuPc dye at a constant solution temperature of 25°±2

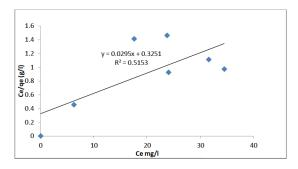


Fig. 4. Langmuir curve onto TiO<sub>2</sub> sorption at a constant solution temperature of 25°±2

$$R_L = \frac{1}{(1+bC)} \tag{4}$$

Where b is the Langmuir constant and C is the highest initial CuPc concentration in mg  $L^{-1}$ 

The value of  $R_L$  shows the type of the isotherm to be unfavourable ( $R_L > 1$ ), linear ( $R_L = 1$ ), favourable ( $0 < R_L < 1$ ) or irreversible ( $R_L = 0$ ).

The calculated values of R<sub>L</sub> at various initial CuPc concentrations are shown in Fig.5. This suggests that the adsorption of the dye onto TiO<sub>2</sub> powder is favourable with increase in concentration; the value of R<sub>L</sub> in all the concentrations range calculated indicates a favourable uptake of the dye [0 < R<sub>L</sub> < 1]. The high value of R<sub>L</sub> at low concentration indicates the adsorption is much favourable with a decrease in initial concentration.

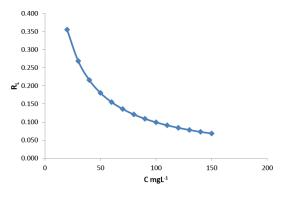


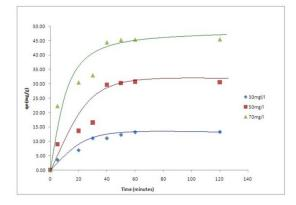
Fig. 5. The separation factor of CuPc dye onto TiO<sub>2</sub> powder at 25°C±2

## 3.3 Kinetics Studies

The understanding of sorption kinetics of dyes is pertinent for designing industrial processes for water purification. The sorption of dyes depends on the physicochemical properties of the Table 2. Equilibrium constants for CuPc sorption onto TiO<sub>2</sub> powder at a temperature of 25°±2

Freundlich isotherm			Langmuir isotherm			
K <sub>f</sub> [mg g <sup>-1</sup> L g <sup>-1</sup> ]	1/n	n	R <sup>2</sup>	Q [mg g <sup>·1</sup> ]	b	$R^2$
1.29	0.90	1.10	0.91	34.00	0.09	0.52

adsorbent and it also depends on the reaction conditions. There are several studies done by previous researchers on the kinetics of dye uptake and they used several methods which include: first order, second order, the Elovich kinetic equation and the parabolic diffusion model. These methods were used in order to determine the mechanism of the reaction involved in the process. In this study, the kinetics was investigated using first order and second order models to study the adsorption of CuPc onto TiO<sub>2</sub> powder. Fig. 6 shows the amount of dye absorbed against time for various concentrations of CuPc dye and contact times, it indicates an increase in the amount of dye uptake with time for all the initial dye concentrations used [30 mg L<sup>-1</sup>, 50 mgL<sup>-1</sup> and 70 mg  $L^{-1}$ ]. The sorption rate for the first 5 minutes was found to be 0.722, 1.804 and 4.453 mg  $g^{-1}$ min<sup>-1</sup> respectively for initial dye concentration of 30 mg  $L^{-1}$ , 50 mg  $L^{-1}$  and 70 mg  $L^{-1}$  as shown in Fig. 8.



## Fig. 6. Graph to show dye uptake versus time for CuPc dye on TiO<sub>2</sub> powder (initial dye concentration are 30, 50 or 70 mg L<sup>-1</sup>

After 50 minutes the sorption rate decreased to 0.247, 0.606 and 0.904 mg g<sup>-1</sup> min<sup>-1</sup> respectively for initial dye concentrations of 30, 50 and 70 mg L<sup>-1</sup>. The low sorption rates observed after 50 minutes might be due decrease in the amount of available space in the TiO<sub>2</sub> powder to adsorb more solute in the solution hence a decrease in the adsorption rate is observed. This could be illustrated in with an example of car park. Early in

the morning, the car park is empty and so more car space is available for parking and so it take less time to park a car. However when the car park gets nearly full the more time it takes to park in same car park. The pseudo-first order and pseudo- second order kinetics were further used to analyse the rate of reaction of the dye in  $TiO_2$  powder.

#### 3.3.1 Pseudo-first order kinetics

The kinetics for the sorption of CuPc dye onto  $TiO_2$  powder were analysed using the pseudofirst order equation as shown below:

Natarajan and Khalaf equation [9]

$$\log_{10} \frac{C_i}{C_t} = \frac{k}{2.303t}$$

Where

Ci = Initial concentration of the dye (mg L<sup>-1</sup>) Ct = concentration of the at time t (mg L<sup>-1</sup>) t = time in minutes k= rate constant (min<sup>-1</sup>)

The first order rate constants (k) for each of the initial dye concentration at 30, 50 and 70 mgL<sup>-1</sup> was calculated using Natarajan and Khalaf equation [9] the result are presented on Table 3.

### Table 3. *Pseudo*-first order kinetics for the sorption of CuPc dye, calculated using Natarajan and Khalaf equation [9]

C <sub>i</sub> (mg L <sup>-1</sup> )	k (min <sup>-1</sup> ) ×10 <sup>-3</sup>	r <sup>2</sup>
30	4.606	0.622
50	7.830	0.597
70	8.291	0.633

The result indicates that the rate constant increases with increase in initial concentration. But the linear correlation  $r^2$  as shown in the Table 3 above is not close to unity, this shows that the sorption studies of CuPc dye on TiO<sub>2</sub> cannot be explained by pseudo first order kinetics. Hence the data's were further analysed by pseudo-second order kinetics.

#### 3.3.2 Pseudo second order kinetics

The Ho pseudo- second order kinetics equation was used to further analysed kinetics of reaction for the CuPc dye. The equation is shown below

$$\frac{t}{q} = \frac{1}{k_2 q_e^2} + \frac{1}{q_e} t$$

Where k<sub>2</sub> is the pseudo second order constant in gmg<sup>-1</sup>min<sup>-1</sup>, qe and q are the amount of dye absorbed in mg g<sup>-1</sup> at equilibrium while t is the time in minutes. Table 4 shows the summary of the data calculated from the pseudo second order plot for the adsorption of CuPc dye for initial dye concentration of 30, 50 and 70 mgL<sup>-1</sup> respectively. It was observed that the regression value obtained for pseudo- second order reaction has a higher value and it all falls in the range of 0.9133 to 0.9724 which is close to unity. This indicates that the sorption of CuPc dye obeys the second order reaction which indicates that an ester was formed with the TiO<sub>2</sub> powder in the process (chemisorption) This shows a similar result obtained for the sorption of methylene blue onto risk husk by V. Vadivelan and K. Vasanth Kumar [10] Ho [11] also reported a similar result for the sorption kinetics of copper ion using fern as an adsorbent, in both case the sorption kinetics obeys a pseudo- second order as obtained in this work. The values of  $k_2$ , regression and maximum dye absorption are shown in the table below.

Table 4. Pseudo-second order kinetics for the sorption of CuPc dye

C <sub>i</sub> (mgL <sup>-1</sup> )	k₂ (gmg⁻¹m ×10⁻³	r <sup>2</sup> in <sup>-1</sup> )	q <sub>e</sub> (mgg-1)
30	6.398	0.9724	14.598
50	3.628	0.9858	47.846
70	2.013	0.9133	34.602

## 3.4 Maximum Amount of TiO<sub>2</sub> Required Remove CuPc from a Solution

There is a need to know the amount of  $TiO_2$  required in soaking a given amount of CuPc dye in a solution, this can be applied in industries for the clean-up dyes in water bodies and effluents. Table 5 shows a variation of the amount absorbed CuPc with time and the percentage error calculated in each case. A close observation of the result shows that the percentage of dye absorbed increased from 59.98% in five minutes to 97.04% after 40 minutes. This indicates that more dye is

absorbed on to the TiO<sub>2</sub> powder surface with time i.e. 12.00 mg g<sup>-1</sup> to 19.86 mg g<sup>-1</sup>, these also support the fact that the adsorption capacity of the titanium dioxide is affected by operating condition of the research [12]. Therefore as the colour is removed from the solution it gets soaked onto the TiO<sub>2</sub> powder. As shown in Figs. 7 and 8, after 35 minutes there is no significant change in the amount of CuPc absorbed. This could be as a result of the adsorbent being saturated with the maximum amount of dye required per unit area.

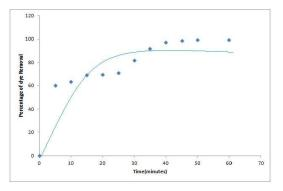


Fig. 7. Graph of percentage of dye absorbed against time for CuPc



Fig. 8. Picture of showing the colours of CuPc dye absorbed for 0 to 60 minutes

Table 5. Table showing the amount of CuPc					
absorbed with time					

Time	Ct	Error	% of	qt
(minutes)	[mg L <sup>-1</sup> ]	$(mg L^{-1})$	•	[mg g⁻¹]
			Absorbed	
5	80.04	±0.0005	59.98	12.00
10	73.81	±1.7153	63.10	12.62
15	61.92	±1.7283	69.04	13.81
20	61.32	±1.0377	69.34	13.87
25	57.99	±0.9867	71.00	14.20
30	36.83	±0.7586	81.58	16.32
35	16.34	±0.4461	91.83	18.37
40	5.91	±0.2057	97.04	19.41
45	2.53	±0.6294	98.73	19.75
50	1.58	±0.1806	99.21	19.84
60	1.42	±0.5822	99.29	19.86

## 4. CONCLUSIONS

This studies shows that  $TiO_2$  powder can be used as an alternative to activated carbon for the clean-up of CuPc from effluents. The results indicate that the amount of dye adsorbed increased with time in each case, and about 90% of the dyes were adsorbed in less than one hour. The amount of dye uptake of CuPc dye was found to increase with initial dye concentration and time but decreased with an increase in the amount of TiO<sub>2</sub> used.

The sorption kinetics of CuPc was found to obey the pseudo-second order kinetics and the equilibrium data fitted well to Freundlich isotherm, indicating that the sorption of CuPc dye onto TiO<sub>2</sub> involves the formation of multi- layer and a maximum absorption capacity of 19.86 mg g<sup>-1</sup>. The molar extinction coefficient of CuPc dye obtained  $[1.25 \times 10^4 \text{ L mol}^{-1} \text{ cm}^{-1}]$  with a maximum absorption capacity of 0.579 mg g<sup>-1</sup> in less than one hour. This shows that TiO<sub>2</sub> powder may be effectively used for the clean-up of CuPc dye from effluents.

# **COMPETING INTERESTS**

Authors have declared that no competing interests exist.

# REFERENCES

- 1. Pearce CI, Lloyd JR, Guthrie JT. The removal of colour from textile wastewater using whole bacterial cells: A review. Dyes and pigments. 2003;58:179-196.
- Shaheed Majeed A, Hussein Falah H. Adsorption of reactive black 5 on synthesized titanium dioxide nanoparticles: Equilibrium isotherm and kinetic studies. Journal of Nanomaterials. 2014;3:11.
- Gupta VK, Suhas. Application of low-cost adsorbents for dye removal- A review. Journal of Environmental Management. 2009;90:2313-2342.
- 4. Yilleng MT, Gimba CE, Ndukwe IG, Bugaje IM. Assessing the photo catalytic activity of

rutile ore from the Middle Belt Region of Nigeria on the degradation of phenol in water. IOSR Journal of Applied Chemistry. 2015;8:36-43.

- 5. Zhang Qinghong, Gao Lian, Guo Jingkun. Effect of hydrolysis conditions on morphology and crystallization of nanosized  $TiO_2$  powder. Journal of the European Ceramic Society. 2000;20:2153-2158.
- Nagaveni K, Sivalingam G, Hegde MS, Madras Giridhar. Solar photocatalytic degradation of dyes: High activity of combustion synthesized nano TiO<sub>2</sub>. Applied Catalysis B: Environmental. 2004;48:83-93.
- Holliman Peter J, Vaca Velasco Beatriz, Butler Ian, Wijdekop Maarten, Worsley David A. Studies of dye sensitisation kinetics and sorption isotherms of direct red 23 on titania. International Journal of Photoenergy. 2008;7.
- Garg VK, Gupta Renuka, Yadav Anu Bala, Kumar Rakesh. Dye removal from aqueous solution by adsorption on treated sawdust. Bioresource Technology. 2003; 89:121-124
- 9. Kannan Nagarethinam, Rengasamy Gurusamy. Comparison of cadmium ion adsorption on various activated carbons. Water, air, and Soil Pollution. 2005;163: 185-201.
- Vadivelan V, Kumar K, Vasanth. Equilibrium, kinetics, mechanism, and process design for the sorption of methylene blue onto rice husk. Journal of Colloid and Interface Science. 2005;286: 90-100.
- 11. Ho Yuh-Shan. Removal of copper ions from aqueous solution by tree fern. Water Research. 2003;37:2323-2330.
- Chhotu Ram, Ravi Kant Pareek, Varinder Singh. Photocatalytic degradation of textile dye by using titanium dioxide nanocatalyst. International Journal of Theoretical & Applied Sciences. 2012;4:82-88.

© 2016 Bahago et al.; This is an Open Access article distributed under the terms of the Creative Commons Attribution License (http://creativecommons.org/licenses/by/4.0), which permits unrestricted use, distribution, and reproduction in any medium, provided the original work is properly cited.

Peer-review history: The peer review history for this paper can be accessed here: http://sciencedomain.org/review-history/15298