

Asian Journal of Advanced Research and Reports

16(5): 17-32, 2022; Article no.AJARR.87008

ISSN: 2582-3248

Appraisal of Practice and Some Socio-Economic Factors on the Utilization of Family Planning Methods in Nigeria

J. A. Ademuyiwa a and A. A. Adetunji a*

^a Department of Statistics, Federal Polytechnic, Ile-Oluji, Nigeria.

Authors' contributions

This work was carried out in collaboration among all authors. Both authors jointly conceived the idea and designed the study. AJA provided adequate literature for the background work while AAA performed analysis and interpretation. Both authors did a critical review of the paper, read and correct the manuscript before submission.

Article Information

DOI: 10.9734/AJARR/2022/v16i530472

Open Peer Review History:

This journal follows the Advanced Open Peer Review policy. Identity of the Reviewers, Editor(s) and additional Reviewers, peer review comments, different versions of the manuscript, comments of the editors, etc are available here:

https://www.sdiarticle5.com/review-history/87008

Received 08 March 2022 Accepted 15 May 2022 Published 18 May 2022

Original Research Article

ABSTRACT

Background: Family planning has the potential to minimize maternal mortality by lowering the number of unplanned pregnancies, and abortions. This study assesses the practice across different zones in Nigeria.

Aim: With a view to identify deterrence factors, the research is aimed at appraising the practice in some selected localities in the country

Method: A structured questionnaire was designed and used to collect relevant information from respondents in a state from each of the six geo-political zones in Nigeria. Hierarchical sampling technique is used to select a locality in each of the six geopolitical zones in the states that were studied. Logistic regression is used to assess effect of bivariate response variables on the covariates.

Results: More than 90% of respondents are aware of different family planning methods but only 26.2% have utilized contraception. Personal opposition was found to be the most frequent reason for non-utilization of family planning in the six geo-political zones. The oddsof utilization is highest in the North-Central and least in the South-East. North-Central is more than four times more likely to utilize contraceptives when compared with those from the South-West. Wealthy people who mostly reside in urban centers are also found to be

more knowledgeable and utilize contraception more. As educational attainment increases, both utilization of contraception and knowledge of family planning methods also increase.

Keywords: Family planning; contraceptives; utilization; practice; knowledge; factors.

1. INTRODUCTION

In developing nations in general and Nigeria in particular, lack of access to quality reproductive health and family planning services is a major public health issue. Family Planning (FP) requires the improvement of maternal and child health care globally. As a result, child spacing with any kind of contraception is a critical element that influences pregnancy outcomes. Family planning allows for more opportunities to nurture each child individually, reducing the risk of issues such as gastrointestinal infections and malnutrition throughout infancy and early childhood [1]. By reducing the number of dependents requiring extensive personal care, education, food, shelter, and clothes, among other things, effective family planning can also increase the quality of life and raise standard of living [2].

The World Health Organization (WHO) has designated family planning as one of the six important health treatments for achieving safe motherhood [3]. The UNICEF also considers FP to be one of the most important child-survival strategies. The practice is one of the most cost-

effective approaches to lower maternal, baby, and child death rates. It lowers the frequency of unplanned pregnancies, abortions, and the fraction of high-risk deliveries, all of which minimize maternal mortality [4]. Family planning entails spacing out births, preventing undesirable pregnancies, and/or securing the desired pregnancy [5] using various contraceptives. The technique has the potential to minimize maternal mortality by lowering the number of unplanned pregnancies, abortions, and the fraction of highrisk newborns. The number of unintended pregnancies in Nigeria in recent years has been on the increasing side (Fig. 1).

Meeting women's needs for contemporary contraception is expected to avert 25 to 33 percent of all maternal fatalities, saving 140,000 to 150,000 lives every year [6]. The practice also offers a host of additional health, social, and economic benefits. It can also aid in HIV prevention, gender equality, poverty reduction, socio-economic development, and environmental protection [7]. Modern contraception technique has assisted in the prevention of many maternal deaths in Nigeria (Fig. 2).

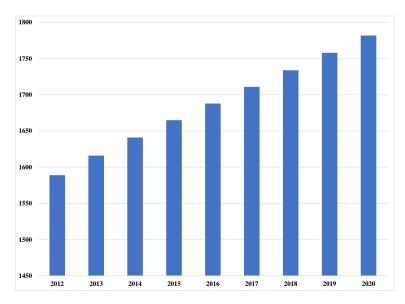


Fig. 1. No. of unintended pregnancies ('000) in Nigeria (2012-2020)

Source: Nigeria FP2020

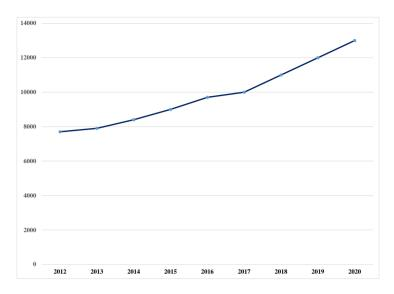


Fig. 2. Number of maternal deaths averted due to use of modern methods of contraception in Nigeria (2012-2020)

Source: Nigeria FP2020

In underdeveloped nations, about 57% of women of reproductive age are sexually active but do not desire children, necessitating the use of contraception [7]. Around 26% of them do not have access to contemporary contraception, resulting in a large unmet demand [6]. Unmet need for family planning was added to the fifth Millennium Development Goal in 2006 as an indicator for tracking progress on improving maternal health [8]. Fig. 3 below shows the current trend of unmet needs in Nigeria.

From about 2 billion women aged 15-49 years (reproductive age) in the world in 2019, over 1 billion have a need for family planning [9]. From this figure, about 842 million are using different contraceptive techniques, and 270 million have unmet needs for contraception [10]. Using contraception ensures the right of people to determine the number and spacing of their children [11]. In Nigeria, the prevalence of modern contraceptives is expected to rise from 8.6% in 2012 to 11.7 percent in 2020, while demand for modern contraceptives is expected to rise from 30.8 percent to 36.2% in the same time period [12]. According to the 2013 Nigerian Demographic and Health Survey (NDHS), roughly 15% of married women of reproductive age used some form of contraception. Ten percent of currently married women use a modern method of contraception, while five percent utilize other methods. Furthermore, in Nigeria, there is a considerable unmet demand for family planning, with 16% of married women having an unmet need for family planning [13]. In developing nations, addressing the unmet need for contraception has not been set as a priority [14]. Effective family planning, fertility management, understanding of birth-control methods, access to tools of fertility regulation, and communication between husband and wife about desired family size are all critical [14].

Many socio-cultural factors like religion, the number of sons, the age of married men and women, the educational status, and the location of the married men and women influence acceptance. contraception Usage contraception has been a century-long practice [15], with modern contraceptive methods offering many advantages in the health and economy of couples. As a result of many socio-economic concerns impacting rapid population increase, Family Planning practices. policies. procedures have become increasingly significant in recent years [4].

Family planning practices in developing nations are far from ideal. Within each country, policies and service delivery differ significantly. Unwanted side effects, the inconvenience of the selected method, and media concerns regarding the safety of current contraceptives are all major obstacles. These are among the leading issues that limit their acceptability [16]. Despite the relatively high potential demand for family planning services in Nigeria as revealed by the National Demographic and Health Survey [17], the Contraceptive Prevalence Rates (CPR) in the country are quite low among married couples

[18]. Acceptance of any family planning approach is usually based on faith in the survival of the kid, which can only be ensured by a thorough maternal and child healthcare programme [19].

Several authors have conducted studies on family planning practices and obstacles [1, 2, 20, 21, 22, 23]. This study appraises family planning knowledge and utilization of contraceptives among six regions in Nigeria across different socio-cultural set up. According to the 2008 NDHS, less than 10% of married women in utilized а modern method contraception, with approximately 20% of those who were willing to use having an unmet need for family planning services [24]. Northern Nigeria has the lowest contraceptive use in Nigeria, with an average of roughly 3% across the geopolitical zone, compared to other regions where the practice is significantly higher [24].

2. MATERIALS AND METHODS

With the recognized relevance of effective family planning, this study examines the dynamism in utilization across geo-political zones in Nigeria. A standardized questionnaire is utilized to assess the practice among women between the ages of 15 and 49 who are of reproductive age in a selected states across the six geo-political zones in Nigeria. Literacy level, wealth index, and residence (urban or rural) are assessed against the use of various forms of family planning strategies, among other social factors. Respondents are selected across geopolitical

zones in the country using research assistants across selected states/locations across the country. A state is selected among states in each of the six geo-political zones in the country using Convenience Sampling Technique. Respondents are selected from Kwara state (North Central), Bauchi (North-East), Kaduna (North-Central), Ebonyi (South-East), (South-South), and Ondo (South-West). Locations in each of the selected states are stratified into Urban and Rural Respondents are then selected across each stratum using convenience sampling.

Descriptive statistics is used to explore and appraise practice relating to family planning among the six regions of Nigeria in this study. Among appraised variables are age, educational religion, and wealth status, status respondents. Semachew Kasa et al. [25] also explore related variables in a survey carried out in Ethiopia. The Chi-square test of dependence is used to assess relationships between selected factors and response variables (knowledge about FPM and utilization of contraceptives). Also, binary logistic regression is used to predict the odds of knowledge and utilization. Analyses involving (Yes/No. binary response Presence/Absence, etc.) are better modelled using binary logistic regression [26]. In this study, response variables are defined as:

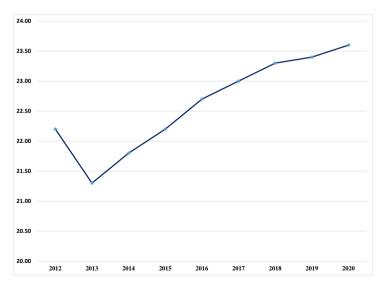


Fig. 3. Percentage of women with an unmet need for a modern method of contraception (married/in-union) in Nigeria (2012-2020)

Source: Nigeria FP2020

3. RESULTS

Using SPSS version 23 for data analysis, Table 1 presents the socio-demographic details of the respondents. Respondents in the age group 25-29 have the highest response rate. While those in the age group 40-44 have the least. Respondents are largely equally distributed across the zones and the three classified wealth

indices. Also, the highest number of respondents have secondary education while there are only 28.4% of respondents have no formal education.

Among the three information media considered, the highest number of respondents listen to the radio when compared with those watching television and those reading newspaper.

Table 1. Social-demographic background of respondents

Characteristics	n (%)
Age Group	
15-19	899 (17.9%)
20-24	662 (13.2%)
25-29	1005 (20.0%)
30-34	746 (14.9%)
35-39	623 (12.4%)
40-44	495 (9.9%)
45-49	590 (11.8%)
Region	,
North Central	821 (16.4%)
North East	799 (15.9%)
North West	946 (18.8%)
South East	959 (19.1%)
South-South	634 (12.6%)
South West	861 (17.2%)
Wealth Index	33 : (=73)
Poor	1843 (36.7%)
Middle	1254 (25.0%)
Rich	1923 (38.3%)
Residence	1020 (00.070)
Urban	2731 (54.4%)
Rural	2289 (45.6%)
Religion	2200 (40.070)
Christian	2683 (53.4%)
Islam	2321 (46.2%)
Traditionalist	16 (0.3%)
Highest Educational Level	10 (0.570)
No Formal Education	1425 (28.4%)
Primary	1010 (20.1%)
Secondary	2080 (41.4%)
Post-Secondary	505 (10.1%)
Frequency of reading Newspaper/Magazine	303 (10.178)
Not at all	4479 (89.2%)
Less than once a week	413 (8.2%)
At least once a week	` ,
	128 (2.5%)
Frequency of listening to radio	2020 (40 20/)
Not at all	2020 (40.2%)
Less than once a week	1330 (26.5%)
At least once a week	1670 (33.3%)
Frequency of watching television	0047 (40.00()
Not at all	2347 (46.8%)
Less than once a week	1145 (22.8%)
At least once a week	1528 (30.4%)

Table 2 shows that more than 11% of the total respondents have had terminated pregnancies and a whopping 94.2% have knowledge of the family planning method. More than a quarter (26.2%) of the total respondents have used contraceptives to avoid pregnancy.

Sources of news about family planning as observed from the respondents are presented in table 3 below. Radio with over 36% as a source of information is rated first among other methods while SMS/phone is rated least. Also, 19.2% of the respondents also sourced information about family planning from television while only 3.5% source for information on newspapers.

As observed from table 4, most of the respondents who had utilized any among methods of family planning sourced from the government hospital and health centers with 57.8% of all responses obtained. Also, 24.2% got the contraceptive from the chemist and health centers.

Among those who have not used any method of contraception, table 5 shows that personal opposition to the practice with 22.3% responses is the dominant reason for not utilization among respondents. Other significant reasons given are infrequent sex, breastfeeding, menopausal, and partner's opposition.

Table 2. Responses on some family planning influences

Factor	n (%)
Ever had a terminated pregnancy	• •
No	4456 (88.8%)
Yes	564 (11.2%)
Knowledge of any FP method	,
No	291 (5.8%)
Yes	4729 (94.2 [°] %)
Ever used any contraceptive to avoid pregi	nancy
No	3706 (73.8%)
Yes	1314 (26.2%)

Table 3. Source of news about family planning

Factor	n (%)		
Radio			
No	3208 (63.9%)		
Yes	1812 (36.1%)		
Television	. ,		
No	4056 (80.8%)		
Yes	964 (19.2%)		
Newspaper/Magazine	,		
No	4846 (96.5%)		
Yes	174 (3.5%)		
SMS/through phone	,		
No	4891 (97.4%)		
Yes	129 (2.6%)		

Table 4. Source of contraceptives for current users

Source	n (%)		
Government Hospital/Health Centre	286 (57.8%)		
Family Planning Clinic	16 (3.2%)		
Fieldworker	4 (0.8%)		
Private doctor/Hospital	49 (9.9%)		
Chemist/Pharmacy	120 (24.2%)		
Others	7 (1.4%)		
Church/Relative	10 (2.0%)		
NGO	3 (0.6%)		

Table 5. Reasons for not using FP

Reasons	n (%)
Not Married	6 (0.5%)
Not having sex	43 (3.4%)
Infrequent sex	139 (11.1%)
Menopausal/Hysterectomy	112 (9.0%)
Subfecund/Infecund	88 (7.1%)
Postpartum amenorrheic	24 (1.9%)
Breastfeeding	139 (11.1%)
Fatalistic	100 (8.0%)
Personal opposition	278 (22.3%)
Husband/Partner opposition	104 (8.3%)
Religious prohibition	24 (1.9%)
No knowledge of any method	12 (1.0%)
No source of obtaining	4 (0.3%)
Side effects/health concerns	69 (5.5%)
Not easy to access	9 (0.7%)
High cost	10 (0.8%)
Inconvenient to use	8 (0.6%)
Interference with body's processes	6 (0.5%)
Preferred method not available	2 (0.2%)
Other unspecified reason	49 (3.9%)
Did not know about it	22 (1.8%)

The results for the significance of the considered factors on the knowledge of any family planning method are presented in table 6. All factors considered are significant to the knowledge of the FP method except the residence of respondents and frequency of reading newspapers.

Knowledge is highest among respondents in the age group 30-34 years while it is least among those in the age group 15-19 years. Among the six regions examined, knowledge is highest among residents in the South-West and it is least from North-Central. among those respondents have a higher knowledge rate in comparison to those from other wealth index backgrounds. Also, urban residents have higher knowledge than those residing in rural areas. Although religion is also found to be a significant factor, the knowledge rate is closer between the dominant religions. The observed significance may therefore be the effect of the contribution of the traditional religion with quite smaller respondents. It is as well observed from the table that as respondents attain higher educational status, the knowledge rate gets higher. Knowledge is also found to be higher among respondents with a history of a terminated pregnancy.

Responses obtained from the cross-tabulations of the considered factors and utilization of

contraceptives are presented in table 7. Among all factors considered, only the residence of respondents is not significant to the utilization of contraceptives.

Utilization is highest among respondents in the age group 35-39 years while those in the age group 15-19 years have the least. Respondents from the North-Central and South-South have considerably higher utilization in comparison with other geopolitical zones. The least utilization is among those from the South-East zone. Also, richer respondents who mostly reside in urban have higher reported utilization of contraceptives. Utilization is significantly higher among the Christian and those with higher educational status. Among the three media tools considered, utilization is highest among those who watch television. The table also shows that utilization is higher among those who had a terminated pregnancy when compared to those who had not.

The odds of utilizing contraceptives are highest among respondents in the age group 25-29 years with almost four times the likelihood of in comparison with those in the age group 15-19 years (who has the least). The odds of utilization is among respondents in all other age groups are slightly more than that of the reference category (45-49 years).

Table 6. Characteristics of respondents on Knowledge on family planning method

Characteristics	Knowledge of ar Method	Chi-Square	
	No	Yes	P-value
	291 (5.8%)	4729(94.2%)	(α =0.05)
Age Group	,	` '	0.000 [*]
15-19	150 (16.7%)	749 (83.3%)	
20-24	26 (3.9%)	636 (96.1%)	
25-29	30 (3.9%)	975 (97.0%)	
30-34	18 (2.4%)	728 (97.6%)	
35-39	25 (4.0%)	598 (96.0%)	
40-44	19 (3.8%)	476 (96.2%)	
45-49	23 (3.9%)	567 (96.1%)	
Region	_= (0.070)	(00.170)	0.000*
North Central	90 (11.0%)	791 (89.0%)	0.000
North East	41 (5.1%)	758 (927%)	
North West	19 (2.0%)	927 (98.0%)	
South East	72 (7.5%)	887 (92.5%)	
South-South	47 (7.4%)	587 (92.6%)	
South West	22 (2.6%)	839 (97.4%)	
Wealth Index	ZZ (Z.O /0)	000 (07.470)	0.000*
Poor	171 (9.3%)	1672 (90.7%)	0.000
Middle	55 (4.4%)	1199 (95.6%)	
Rich	65 (3.4%)	1858 (96.6%)	
Residence	05 (5.476)	1656 (96.6%)	0.314
	1EO (E EO/)	2594 (04 59/)	0.314
Urban	150 (5.5%)	2581 (94.5%)	
Rural	141 (6.2%)	2148 (93.8%)	0.024*
Religion	40F (F 00/)	0540 (05.00()	0.024*
Christian	135 (5.0%)	2548 (95.0%)	
slam	156 (6.7%)	2165 (93.3%)	
Traditionalist	0 (0.0%)	16 (100.0%)	0.000*
Highest Educational Level	400 (0.00()	4000 (00 70()	0.000*
No Formal Education	133 (9.3%)	1292 (90.7%)	
Primary	53 (5.2%)	957 (94.8%)	
Secondary	100 (4.8%)	1980 (95.2%)	
Post-Secondary	5 (1.0%)	500 (99.0%)	
Frequency of reading			0.054
Newspaper	272 (6.1%)	4207 (93.9%)	
Not at all	14 (3.4%)	399 (96.6%)	
Less than once a week	5 (3.9%)	123 (96.1%)	
At least once a week			
Frequency of listening to			0.000*
radio	193 (9.6%)	1827 (90.4%)	
Not at all	48 (3.6%)	1282 (96.4%)	
Less than once a week	50 (3.0%)	1620 (97.0%)	
At least once a week			
Frequency of watching			0.000*
television	187 (8.0%)	2160 (92.0%)	
Not at all	47 (4.1%)	1098 (95.9%)	
Less than once a week	57 (3.7%)	1471 (96.3%)	
At least once a week	, ,	,	
Ever had a terminated			0000*
pregnancy	280 (6.3%)	4176 (93.7%)	
No	11 (2.0%)	553 (98.0%)	
Yes	, ,	,	

Significant factors at $\alpha = 0.05$

Table 7. Characteristics of respondents on utilization of any contraceptive

Characteristics		Utilization contraceptive	of any	Chi-Square	
		No	Yes	P-value	
		3706 (76.8%)	1314(28.8%)	(α=0.05)	
Age Group				0.000	
15-19		861 (95.8%)	38 (4.2%)		
20-24		542 (81.9%)	120 (18.1%)		
25-29		709 (70.5%)	296 (29.5%)		
30-34		485 (65.0%)	261 (35.0%)		
35-39		380 (%)61.0	243 (39.0%)		
40-44		309 (62.4%)	186 (37.6%)		
45-49		420 (71.2%)	170 (28.8%)		
Region				0.000	
North Central		494 (60.2%)	327 (39.8%)		
North East		641 (80.2%)	158 (19.8%)		
North West		682 (72.1%)	264 (27.9%)		
South East		842 (87.8%)	117 (12.2%)		
South-South		412 (65.0%)	222 (35.0%)		
South West		635 (73.8%)	226 (26.2%)		
Wealth Index		, ,	, ,	0.000*	
Poor		1548 (84.0%)	295 (16.0%)		
Middle		933 (74.4%)	321 (25.6%)		
Rich		1225 (63.7%)	698 (36.3%)		
Residence		(/	(/	0.242	
Urban		1998 (73.2%)	733 (26.8%)		
Rural		1708 (74.6%)	581 (25.4%)		
Religion			(-3)	0.000*	
Christian		1895 (70.6%)	788 (29.4%)		
Islam		1795 (77.3%)	526 (22.7%)		
Traditionalist		16 (100.0%)	0 (0.0%)		
Highest Educational Level		. 5 (1.55.576)	5 (5.575)	0.000*	
No Formal Education		1180 (82.8%)	245 (17.2%)	3.000	
Primary		734 (72.7%)	276 (27.3%)		
Secondary		1512 (72.7%)	568 (27.3%)		
Post-Secondary		280 (55.4%)	225 (44.6%)		
Frequency of	reading	200 (00.770)	220 (77.070)	0.000*	
Newspaper/Magazine	reading	3374 (75.3%)	1105 (24.7%)	0.000	
Not at all		257 (62.2%)	156 (37.8%)		
Less than once a week		75 (58.6%)	()		
At least once a week		10 (00.070)	53 (41.4%)		
	•			0.000*	
Frequency of listening to radio	J	1505 (70 00/)	40E (04 00/)	0.000	
Not at all		1595 (79.0%)	425 (21.0%)		
Less than once a week		938 (70.5%)	392 (29.5%)		
At least once a week	ion	1173 (70.2%)	497 (29.8%)	0.000*	
Frequency of watching televis	OION	1061 (70 00/)	406 (20 70/)	0.000*	
Not at all		1861 (79.3%)	486 (20.7%)		
Less than once a week		857 (74.8%)	288 (25.2%)		
At least once a week		988 (64.7%)	540 (35.3%)	0.000*	
Ever had a terminated pregna	ncy	2000 (74 551)	4447 (07 :5:)	0000*	
No		3339 (74.9%)	1117 (25.1%)		
Yes		367 (65.1%)	197 (34.9%)		

Significant factors at $\alpha = 0.05$

Table 8. Binary Logistic Regression on Utilization of Contraceptives on respondents' characteristics

Factor	Coeff. (β)	P-value	Odds Ratio	95% CI for OR
Age Group				
15-19	-0.684	0.000	0.505	(0.302, 0.844)
20-24	0.369	0.009	1.446	(0.997, 2.098)
25-29	0.719	0.052	2.052	(1.526, 2.759)
30-34	0.547	0.000	1.728	(1.306, 2.287)
35-39	0.523	0.000	1.687	(1.278, 2.227)
40-44	0.374	0.000	1.454	(1.090, 1.939)
45-49 (ref. category)		0.011	1.000	
Region				
North Central	1.474	0.000	4.368	(3.316, 5.756)
North East	1.120	0.000	3.065	(2.081, 4.514)
North West	1.258	0.000	3.518	(2.543, 4.867)
South East	-1.003	0.000	0.367	(0.227, 0.594)
South-South	0.442	0.000	1.557	(1.133, 2.138)
South West		0.006	1.000	,
Wealth Index				
Poor	-0.636	0.000	0.529	(0.416, 0.675)
Middle	-0.237	0.000	0.789	(0.644, 0.966)
Rich (ref. category)		0.022	1.000	
Residence				
Urban	-0.218	0.013	0.804	(0.677, 0.955)
Rural (ref. category)			1.000	
Highest Educational Level				
No Formal Education	-1.047	0.000	0.351	(0.237, 0.520)
Primary	-0.595	0.000	0.552	(0.397, 0.767)
Secondary	-0.280	0.000	0.755	(0.584, 0.978)
Post-Secondary(ref. category)		0.033	1.000	
Frequency of reading Newspaper				
Not at all	-0.294	0.192	0.745	(0.473, 1.175)
Less than once a week	-0.090	0.205	0.914	(0.560, 1.491)
At least once a week(ref. category)		0.717	1.000	
Frequency of listening to radio		0.009		
Not at all	-0.172	0.080	0.842	(0.695, 1.021)
Less than once a week	0.148	0.141	1.159	(0.952, 1.411)
At least once a week(ref. category)			1.000	
Frequency of watching television		0.025		
Not at all	-0.059	0.606	0.943	(0.754, 1.179)
Less than once a week	-0.286	0.011	0.751	(0.603, 0.935)
At least once a week(ref. category)			1.000	•
Constant term	-20.029	0.998	0.000	

Among the six regions, the odds of utilization is highest in the North-Central and least in the South-East. North-Central are more than four times more likely to utilize contraceptives when compared with those from the South-West. Respondents from both North-East North-West zones are more than three times likely to utilize contraceptives in comparison with those from the South-West. Those from the South-East are less likely to utilize contraception than any other region in the country.

Utilization of contraceptives is highest among respondents in the rich category of wealth index and it is least among the poor category. Also, urban residents are more likely to utilize contraception when compared with those from rural residents.

Educational attainments have a positive impact on utilization. Table 8 reveals that an increase in education level increases with the utilization of contraceptives. The table also shows positive orientation to media (newspapers, radio, and television) has a positive effect on utilization. Those with the habit of listening to the radio, reading the newspaper, and watching the television at least once a week have higher odds of uptake than those who do not

4. DISCUSSION

From the total 5,020 total respondents, the highest proportions of respondents are in the age group 25-29. While those in the age group 40-44 have the least. Participants are largely equally distributed across the zones and the three classified wealth indices. Also, the highest number of respondents have secondary education while there are only 28.4% of respondents have no formal education.

Among the three information sources considered, the highest number of respondents listen to the radio when compared with those watching television and those reading newspaper. Radio with over 36% as a source of information is rated first among, 19.2% of the respondents sourced information about family planning from television while only 3.5% source from newspapers. Positive orientation to media (newspapers, radio, and television) has a positive effect on utilization. Those with the habit of listening to the radio, reading the newspaper, and watching the television at least once a week have higher odds of uptake than those who do not

94.2% have knowledge of the family planning method while only about a guarter (26.2%) of the total respondents have used contraceptives to avoid pregnancy. The utilization contraceptives observed in this study is higher than what was obtained in a similar study among women Senegalese [27]. However, contraceptive uptake in this study is lower than 30.4% that was obtained in a survey among women in the Gambia [28] and 41.2% among women of reproductive age in Ethiopia [29]. Although 94.2% knowledge level in this study is significantly higher than 52.1% reported in the Ethiopian study by [29].

Improved information and counselling techniques as well as a wider choices of modern contraceptive methods for clients to choose from should be a top objective for contraceptive providers. All sexually active women, whether married or single, would want information about their chances of becoming pregnant and the techniques available to satisfy their needs should be readily made available to them [30]. Many

reasons have been given for the non-utilization of contraceptives across different backgrounds. Major reasons reported by [31] include among other things sexual inactivity, the need to prove fertility, and the fear of its adverse effect. Moreira et al., [32] reported that women did not use any contraceptives due to unmet needs. Other prevalent reasons for non-utilization were infrequent sex, health concerns, married women cited opposition from partners, higher lack of knowledge among rural dwellers [32]. A review of reasons for non-utilization among 52 countries [30] revealed that about a quarter of respondents cited side effects, infrequent, and health risks. In this research, results show that personal opposition to the practice with 22.3% responses is the dominant reason for not utilization among respondents. Other significant reasons given are infrequent sex, breastfeeding, menopausal, and partner's opposition.

The age of women has been reported to affect the utilization of contraceptives. A study among women of reproductive age in Ethiopia [33] reported that women in the age groups 15-19 and those that are 40 years and above are less likely to use contraceptives. Also, a study among women in Bangladesh showed that women in the age group 40-49 are less likely to utilize contraceptives [34]. Another study among lowand middle-income countries also revealed that contraceptive utilization increase over time among both adolescent girls and adult women as the women ages [35]. In this study, the percentage knowledge of family planning methods and utilization of contraceptives are highest among respondents in the age group 30-34 years this may have risen from their bad experiences in the past of unintended, missedconceptions time or unsafe Contraceptives use was least among those in the age group 15-19 years. This situation may have risen probably because of their age because they do not have precedence to judge from indecent sexual behaviour in the that could improve chance of being pregnant. The odds of utilizing contraceptives are highest among respondents in the age group 25-29 years with almost four times the likelihood of in comparison with those in the age group 15-19 years (who has the least). The odds of utilization is among respondents in all other age groups are slightly more than that of the reference category (45-49 years).

Knowledge is highest among residents in the South-West and it is least among those from North-Central. Utilization of contraceptives is

highest in the North-Central and least in the South-East. Respondents from the North-West and South-South also have considerably higher utilization. The least utilization is among those from the South-East zone. Respondents from the North-Central are more than four times more likely to utilize contraceptives when compared with those from the South-West. Respondents from both North-East and North-West zones are more than three times likely to utilize contraceptives in comparison with those from the South-West. Those from the South-East are less likely to utilize contraception than any other region in the country.

In this study, results show that the rich respondents have a higher knowledge and utilization rate in comparison to those from other wealth index backgrounds. Similar studies [36-39] also reported significant effects of wealth category on the usage of contraceptives. Among other factors, the nature of residence (urban or determines the wealth status respondents. Since most respondents that fall into the rich category of wealth index reside in urban centres, both knowledge and utilization are found to be significantly higher at urban centres in this study when compared with those from the rural centres. Aviisah et al., [40] identified the place of residence and the educational level of a woman as strong significant factors to the utilization of modern contraceptives among women of reproductive age in Ghana. Lower uptake is observed for women who reside in rural areas.

All societies' cultures are infused with religion [41]. Political leaders see national and regional birth control schemes as critical in light of the world's population increase [42]. Religious views on family planning, particularly in Christianity and Islam, have evolved over time. Understanding these distinctions may lead to health care providers providing more culturally competent care [41]. Even in communities where religious regulations have favoured the copious production of offspring, support for individual fertility restriction has been seen in all cultures and at all eras [42]. Families who believed that family planning was incompatible with their faith proclaimed their obligation to have as many children as God would provide [43].

Earlier studies have reported the significance of religious beliefs on the utilization of contraception [44]. In this study, religion is found to be a significant factor, although the knowledge rate is closer between the two dominant religions (Christian and Islam). The observed significance may therefore be the effect of the contribution of the traditional religion with quite smaller respondents. Utilization is significantly higher among the Christian. Earlier research [36, 38, 45] also linked less acceptance for contraception as a result of increased religious activities.

The relevance of education in achieving safer and more prosperous nations cannot be overemphasized. In a retrospective study among the Iranian populace, [46] reported that family planning use after marriage enables women to improve their education by freeing them from reproductive activities. Longwe & Smits [47] reported that a decrease in the number of births and an increase in the use of contraceptives are associated with an increase in educational attainments of women of child-bearing age. In this study, it is observed that as respondents attain higher educational status, the knowledge rate gets higher. Educational attainments have a positive impact on utilization. An increase in education level increases with the utilization of contraceptives. Behaviour of women on family planning was assessed by [48] and it was found that uptake increases with increased education. Other studies [27, 39, 49, 50] also reported the significance of education towards increasing the uptake of contraceptives [51].

5. CONCLUSION AND RECOMMENDA-TION

In this study, the level of awareness and knowledge of family planning methods is relatively high but the usage of the techniques is a bit lower than what was obtained in similar studies. Radio is the most prominent source of news about family planning among the respondents while the use of phones and their associated functionalities is the least.

In rural areas, various agencies of government and non-governmental organizations can leverage the use of local radio stations (who mostly operate in the local language of their immediate environment) to intimate the populace on the inherent advantages of uptake of family planning method. Also, various social media platforms can be used to educate the younger generations on the importance and functionalities of different family planning techniques.

The study also found that infrequent sex is among the leading reason given for non-utilization. It is therefore highly pertinent to educate women of reproductive age in particular and adolescents in general on the risk of having unprotected sex. Many life-long dreams had been chattered just because of one-time sex. It does not require frequent sex to be exposed to the danger associated with the non-utilization of contraceptives. Therefore, youths should be educated on the safe sex practice at all times in different fora available. Health practitioners should teach the communities about family planning in a holistic way to raise awareness and promote family planning utilization.

The survey also discovered that personal opposition and partner opposition are two of the most common reasons for not using any FP approach. When implementing a community-FΡ programme, proper information dissemination. includina husbands in decision-making, and continuous training of workers to improve counselling effectiveness are all important factors to be considered.

CONSENT

As per international standard or university standard, respondents' written consent has been collected and preserved by the author(s).

ACKNOWLEDGEMENTS

This research is funded by the Tertiary Education Trust Fund (TETFund), Nigeria with reference FPI/DAP/CIRCULAR/2021/008) through the Institution Based Research (IBR) of the Federal Polytechnic, Ile-Oluji, Nigeria.

COMPETING INTERESTS

Authors have declared that no competing interests exist.

REFERENCES

- Wallace HM, Gold EM, Dooley S. Relationship between family planning and maternal and child health. American Journal of Public Health. 1969;59(8):1355-1360.
- Doctor HV, Findley SE, Afenyadu GW, Uzondu C, Ashir GM. Awareness, Use, and Unmet Need for Family Planning in

- Rural Northern Nigeria, African Journal of Reproductive Health. 2013;17(4):108.
- 3. WHO. Family planning/Contraception; 2015.
- 4. United Nations-UN. Population and development. Program of action adopted at the International Conference on population and development, International Population Conference Fund. Cairo. 1994;1-100.
- World Health Organization-WHO. Chapter
 Men's Responsibility in Communication Family Planning in Reproductive Health; 1995.
- 6. Singh S, Darroch JE. Adding It Up: Costs and Benefits of Contraceptive Services: Estimates for 2012. New York: Guttmacher Institute; 2012.
- 7. Nigeria Family Planning Blueprint (NFPB: Scale-Up Plan); 2014.
- 8. Bernstein S, Edouard L. Targeting Access to Reproductive Health: Giving Contraception More Prominence and Using Indicators to Monitor Progress." Reproductive Health Matters. 2007;15(29): 186–191.
- Kantorová V, Wheldon MC, Ueffing P, Dasgupta ANZ. Estimating progress towards meeting women's contraceptive needs in 185 countries: A Bayesian hierarchical modelling study. PLoS Med. 2020;17(2):e1003026.
- United Nations, Department of Economic and Social Affairs, Population Division. Family Planning and the 2030 Agenda for Sustainable Development. New York: United Nations. Available:https://www.un.org/en/development/desa/population/publications/pdf/family/
- familyPlanning_DataBooklet_2019.pd

 11. WHO. Family Planning/Contraception
 Methods November, 2020.
 Available:https://www.who.int/newsroom/fact-sheets/detail/family-planningcontraception
- 12. National Population Commission (NPC) [Nigeria] and ICF. Nigeria Demographic and Health Survey 2018. Abuja, Nigeria, and Rockville, Maryland, USA: NPC and ICF: 2019.
- National Population Commission (NPC) [Nigeria] and ICF International. 2014 Nigeria Demographic and Health Survey 2013. Abuja, Nigeria, and Rockville, Maryland, USA: NPC and ICF International; 2013.

- Babatunde JO, Osakinle EO, Olusola JO. The Knowledge of Married Men and Women about Family Planning Practices in Ekiti State, Nigeria, International Journal of Scientific Research in Education. 2018;11 (5):870-878.
- 15. Edwards S. The role of men in contraceptive decision–making: current knowledge and future implications. Family Planning Perspective. 1994;26:77-82
- Kubba A, Guilleband J, Gregor AA.
 Contraception. The Lancet.
 2000;356(9245):1913-1918
- Nigeria Demographic and Health Survey (NDHS). Federal Office of Statistics. Lagos: IRD/Maew. International Incorporation; 1990.
- 18. Emuveyan EE, Dixon RA. Family planning clinics in Lagos, Nigeria. Clients, methods accepted and continuity rate. Nigerian Medical Journal. 1995;28:19–23.
- Ruterberg N, Ayad M, Ochoa LH, Wilkinsm M. Knowledge and use of contraception. Comparative studies No. 6 (July). Columbia, MD: Institute for Resource Development. 1991;67.
- Addai I. Ethnicity and contraceptive use in sub-Saharan Africa: The case of Ghana. Journal of Biosocial Science. 1999;31:105-120
- 21. Ahmed S. Muslim Women Attitude towards Family Planning. India, New Delhi: Publisher Sarup and Sons. 2003;8;122-125.
- 22. Duze MC, Mohammed IZ. Male knowledge, attitudes, and family planning practices in Northern Nigeria. African Journal of Reproductive Health. 2006; 10(3):53-65.
- 23. Ashimi AO, Amole TG, Ugwa EA, Ohonsi AO. Awareness, Practice, and Predictors of Family Planning by Pregnant Women Attending a Tertiary Hospital in a Semirural Community of North-West Nigeria. Journal of Basic and Clinical Reproductive Sciences. 2016;5(1):1-11.
- National Population Commission [Nigeria] and ICF Macro. Nigeria Demographic and Health Survey 2008 Preliminary Report. Abuja, Nigeria and Calverton, Maryland: National Population Commission and ICF Macro; 2009
- 25. Semachew Kasa A, Tarekegn M, Embiale N. Knowledge, attitude and practice towards family planning among reproductive age women in a resource

- limited settings of Northwest Ethiopia. BMC Res Notes. 2018;11:577. Available:https://doi.org/10.1186/s13104-018-3689-7
- 26. Adetunji AA, Ademuyiwa JA, Alo NG. Insecticide Treated Net usage among under-five Children in South-West Nigeria, Journal of Mathematical Theory and Modelling. 2020;10(6):10-18. DOI: 10.7176/MTM/10-06-02
- Zegeye B, Ahinkorah BO, Idriss-Wheeler D, Olorunsaiye CZ, Adjei NK, Yaya S. Modern contraceptive utilization and its associated factors among married women in Senegal: a multilevel analysis. BMC Public Health. 2021;21:231.
 Available:https://doi.org/10.1186/s12889-021-10252-7
- 28. Barrow A. A Survey on Prevalence and Knowledge of Family Planning among Women of Childbearing Age in the Provincial Settings of the Gambia: A Descriptive Cross-Sectional Study", Advances in Preventive Medicine. 2020;1-12.

 Article ID 8862290,
 Available:https://doi.org/10.1155/2020/886
- Oumer M, Manaye A, Mengistu Z.. Modern Contraceptive Method Utilization and Associated Factors Among Women of Reproductive Age in Gondar City, Northwest Ethiopia. Open Access J Contracept.b 2020;11:53-67. Available:https://doi.org/10.2147/OAJC.S2 52970
- 30. Sedgh G, Ashford LS, Hussain R. Unmet Need for Contraception in Developing Countries: Examining Women's Reasons for Not Using a Method, New York: Guttmacher Institute; 2016, Available:http://www.guttmacher.org/report/unmet-need-for-contraception-indeveloping-countries
- 31. Wainer J. Why women don't use contraception. Family planning information service. 1981;1(6):50–58.
- 32. Moreira LR, Ewerling F, Barros AJD, et al. Reasons for nonuse of contraceptive methods by women with demand for contraception not satisfied: an assessment of low and middle-income countries using demographic and health surveys. Reprod Health. 2019;16:148.

 Available:https://doi.org/10.1186/s12978-019-0805-7

- 33. Gebre MN, Edossa ZK. Modern contraceptive utilization and associated factors among reproductive-age women in Ethiopia: evidence from 2016 Ethiopia demographic and health survey. BMC Women's Health. 2020;20:61.

 Available:https://doi.org/10.1186/s12905-020-00923-9
- 34. Hag S. Talukder Ι, Sakib Α.. Sociodemographic Factors on Contraceptive Use among Ever-Married Women of Reproductive Age: Evidence from Three Demographic and Health Surveys in Bangladesh. Med. 2017;5:31. Available:https://doi.org/10.3390/medsci50
- Li Z, Patton G, Sabet F, Zhou Z, Subramanian SV, Lu C. Contraceptive Use in Adolescent Girls and Adult Women in Low- and Middle-Income Countries. JAMA Netw Open. 2020;3(2):e1921437. DOI:10.1001/jamanetworkopen.2019.2143

40031

- 36. Adebowale AS. Fagbamigbe AF. Bamgboye EA. Contraceptive use: implication for completed fertility, parity progression and maternal nutritional status J Reprod Nigeria. Afr Health. in 2011;15(4):60-2011
- Adebowale SA, Adedini SA, Ibisomi LD, Palamuleni ME. Differential effect of wealth quintile on modern contraceptive use and fertility: evidence from Malawian women. BMC Women's Health. 2014;14:40. Available:https://doi.org/10.1186/1472-6874-14-40
- 38. Stephenson R, Baschieri A, Clements S, Hennink M, Madise N. Contextual influences on modern contraceptive use in Sub-Saharan Africa. Am J Public Health. 2007;97(7):1233-1240. DOI:10.2105/AJPH.2005.071522.
- Salami IC, ladosu M. Socio-Demographic Factors, Contraceptive Use and Fertility Preference among Married Women in South-South Region of Nigeria, 3rd International Conference on African Development Issues (CU-ICADI 2016); 2016. ISSN: 2449-075X. 504-510
- 40. Aviisah PA, Dery S, Atsu BK, Yawson A, Alotaibi RM, Rezk HR, Guure C. Modern contraceptive use among women of reproductive age in Ghana: analysis of the 2003–2014 Ghana Demographic and Health Surveys. BMC Women's Health. 2018;18:141.

- Available:https://doi.org/10.1186/s12905-018-0634-9
- 41. Pinter B, Hakim M, Seidman DS, Kubba A, Kishen M, Di Carlo C. Religion and family planning. The European journal of contraception & reproductive health care: the official journal of the European Society of Contraception. 2016;21(6):486–495. Available:https://doi.org/10.1080/13625187.2016.1237631
- 42. Schenker JG. Rabenou ٧. Family planning: cultural and religious perspectives. Human reproduction (Oxford. England). 1993;8(6):969–976. Available:https://doi.org/10.1093/oxfordjour nals.humrep.a138176
- 43. Sundararajan R, Yoder LM, Kihunrwa A, et al. How gender and religion impact uptake of family planning: results from a qualitative study in Northwestern Tanzania. BMC Women's Health. 2019;19, 99.

 Available:https://doi.org/10.1186/s12905-019-0802-6
- 44. Srikanthan A, Reid RL. Religious and Cultural Influences on Contraception. J Obstet Gynaecol Can. 2008;30(2):129–137
- 45. Barrett JB, Da Vanzo J, Ellison CG, Grammich C. Religion and Attitudes towards Family Planning Issues among US Adults. Review of Religious Research. 2014;56(2):161–188. Available:http://www.jstor.org/stable/43186 268
- 46. Amir E. The Impact of Family Planning on Women's Educational Advancement in Tehran, Iran. International Center for Research on Women Fertility & Empowerment Working Paper Series. 2012;008-2012-ICRW-FE. Pages 1-27.
- 47. Longwe A, Smits J. The Impact of Family Planning on Primary School Enrolment in Sub-national Areas within 25 African Countries. African Journal of Reproductive Health / La Revue Africaine de La Santé Reproductive. 2013;17(2): 23–38. Available:http://www.jstor.org/stable/23485 918
- 48. Morris M, Weinstock E. Differential Effects of Education on Family Planning. The Family Coordinator. 1969;18(2):161–165. Available:https://doi.org/10.2307/582233
- 49. Vijayasree L. A study on the influence of education and occupation on family planning practices in rural Shamirpet, R.R.

District, T.S. India. International Journal of Bioassays. 2017;6(11):5525. DOI:10.21746/iibio.2017.6.11.1

50. Liu DH, Rafter AE. How Do Education and Family Planning Accelerate Fertility Decline? Population and Development

Review.2020;46(3):409-441. Available:https://doi.org/10.1111/padr.1234

 Nigeria FP2020 Core Indicator Summary Sheet: 2019-2020 Annual Progress Report.

© 2022 Ademuyiwa and Adetunji; This is an Open Access article distributed under the terms of the Creative Commons Attribution License (http://creativecommons.org/licenses/by/4.0), which permits unrestricted use, distribution, and reproduction in any medium, provided the original work is properly cited.

Peer-review history:
The peer review history for this paper can be accessed here:
https://www.sdiarticle5.com/review-history/87008