

Journal of Agriculture and Ecology Research International

22(5): 19-27, 2021; Article no.JAERI.73405 ISSN: 2394-1073

Comparison of the Growth Performance of Three Commercial Hybrid Chicken Varieties Using Grain Based Feeds

C. Obudulu^{1*}, N. P. Udeh¹, J. J. Okeke¹, O. A. Okeke¹, K. P. Okafor¹, C. C. Egwuagu¹ and M. Ogbozor²

¹Department of Zoology, Nnamdi Azikiwe University, P.M.B. 5025, Awka, Anambra State, Nigeria. ²Department of Biological Science, Paul University, Awka, Nigeria.

Authors' contributions

This work was carried out in collaboration among all authors. All authors read and approved the final manuscript.

Article Information

DOI: 10.9734/JAERI/2021/v22i530199 <u>Editor(s)</u>: (1) Prof. Ozdal Gokdal, Aydın Adnan Menderes University, Turkey. (2) Dr. Daniele De Wrachien, State University of Milan, Italy. <u>Reviewers</u>: (1) Arun Kumar Panda, ICAR-Cenral Institute for Women in Agriculture, India. (2) S. J. Manwar, Post Graduate Institute of Veterinary and Animal Sciences, India. (3) Sonia Chongtham, ICAR Research centre for NEH Region, India. Complete Peer review History: <u>https://www.sdiarticle4.com/review-history/73405</u>

> Received 06 July 2021 Accepted 16 September 2021 Published 22 September 2021

Original Research Article

ABSTRACT

In poultry, feed costs represent a major part of total production costs. Accordingly, improvement of feed conversion ratio; feed intake: weight gain should be a major objective in most breeding programmes. Growth performance of three commercial broiler hybrids in Nigeria were investigated using a total of 60 unsexed day old chicks consisting of 15 each of Rhode Island White, Plymouth Rock and Rhode Island Red; and 15 of the purebred, the Nigerian Southern light ecotype used as control. The breeds were maintained separately in wooden cages of dimension 120cm × 80cm × 40cm at stocking density of 15 birds per m² and fed for six weeks using broiler starter feed for first four weeks and finisher feed for next two weeks. The broiler starter feed was composed of broiler concentrate (energy Keauka) 2950Kcal, crude protein 2.1%, crude fibre 4.0%, calcium 1.0%, Available phosphorus 0.48%, cysine 1.2% and methionine 0.5%. The finisher's diet consisted of 1:1.8 mixtures of broiler concentrate and maize meal. No medication was provided during the study. The result showed Rhode Island White had highest maximum weight gain (2874.43% initial

^{*}Corresponding author: E-mail: Obuduluchibuzor@gmail.com;

weight), Plymouth Rock (1053.14% initial weight) intermediate and Rhode Island Red (986.12% initial weight) lowest. The pure breed weight gain (441.50% initial weight) was lower than the hybrids. Average feed conversion ratio was highest for Rhode Island White (0.394 ± 0.0047), intermediate for Plymouth Rock (0.373 ± 0.0051) and Rhode Island Red (0.366 ± 0.0048) next. The difference was significant (P< 0.05). The purebred had the lowest feed conversion ratio (0.346 ± 0.0047), intermediate and Plymouth Rock next (20%). The purebred had the highest mortality (33.33%). The study showed Rhode Island White was the most economically viable breed due to its higher growth rate, feed conversion ratio and low mortality rate.

Keywords: Chicken varieties; feed; growth and grain based feed.

1. INTRODUCTION

Due to their rapid growth, hybrid chickens are more economical to rear than heritage poultry [1] With increased demand for meat in the developing world due to rising population, increased wages and urbanization, hybrid chicken have become high in demand by shops and food processing industries [2].

Important economic traits in hybrid broilers are growth rate, feed conversion ratio, mortality and carcass quality. The most important of these traits in broilers is the growth rate and genetics have been shown to have a major impact on the growth rate of broilers chicken [3]. The heritability of growth rate is about 4% and body weight gain is negatively correlated with performance reproductive [4]. Feed conversation efficiency which is the total efficiency with which all the nutrients are utilized, is economically important to broiler producers. Breeders of commercial broilers began to select for feed efficiency during the 1980s [5]. Many factors such as genetics, sex, lighting, temperature, and ventilation, feed and water quality have influence on feed conversion [6].

The level of food consumption is a basic and important factor that determines the rate of growth and body composition achieved by animals throughout their life cycle [7]. It is important to consider whether selection for improved commercial trait must lead to increase in mortality [8].

This paper compares the growth rate, average body weight, total food consumed, feed conversion rate and mortality percentage among three commercial broiler hybrids in Nigeria (Rhode Island White, Plymouth Rock and Rhode Island Red) with the purebred local chicken, the Nigerian Southern light ecotype.

2. MATERIALS AND METHODS

2.1 Study Area

The experiment was conducted in the laboratory of the department of Zoology, Paul University Awka Nigeria. It falls within the humid area, high rainfall and short period of dry season.

2.2 Study Animal and Management

The experimental animals consisted of three hybrid chicken breeds; the Rhode Island White, the Plymouth Rock and the Rhode Island Red chicken breed obtained from a commercial hatchery, Aroma farms Awka, Anambra State Nigeria. The local chicken breed, the southern light ecotype used as control was purchased from the local market, the Eke-Awka, market Awka. 60 one day old chicks consisting of 15 of each of the three hybrid chickens and 15 of the pure breed chicken were used in the study.

The birds of each breed were housed in separate wooden cages at a stocking density of 15 birds per m² [9].Each cage was equipped with feed dispenser and water; and heating was provided for the birds during the brooding period in first two weeks of growth using oil powered lamps. Broiler starter feeds and water was supplied to the chicks from 0 to 28 day while finisher's diet was provided for the next two weeks.

2.3 Animal Feed Formulation and Feeding

The feeds were formulated to meet the nutritional requirement of [10]. The broiler starter feed mixture comprised broiler concentrate (energy Keauka) 2950Kcal, crude protein 2.1%, crude fiber 4.0%, calcium 1.0%, available phosphorus 0.48%, cysine 1.2% and

methionine 0.5%; while the finishers diet consisted of 1:1.8 mixture of broiler concentrate and maize meal. No medication in form of antibiotic was provided to the bird during the research daily.

2.4 Data Collection

The following data were collected: daily food intake, weekly weight gain, percentage weight gain, specific growth rate and food conversion ratio.

Weekly weight gain= weekly final mean weight (g) - weekly initial mean weight (g)

$$PWG = \frac{\text{Mean final weight-mean initial weight}}{\text{mean initial weight}} \times \frac{100}{1}$$
$$SGR = \frac{\log w^2 e - \log w^1 e}{T_2 - T_1} \times \frac{100}{1}$$

Where; w_1 =initial mean weight w_2 = Final mean weight T_1 = Initial time T_2 = Final time $\log = \log arithm$.

 $FCR = \frac{Food \text{ consumed by Birds(g)}}{Mean \text{ weight gain by Birds (g)}}$

2.5 Statistical Analysis

The data obtained from the indices of growth and feed utilization were subjected to Analysis of variance (ANOVA).

3. RESULTS

The feed utilization indices and growth performance results of three commercial hybrid chicken birds are presented in the Tables below respectively (daily feed intake, weekly weight gain, percentage weight gain, specific growth rate, food conversion ratio,).

The highest average weight of birds after six weeks was recorded for the Rhode Island White (1073.77±35.48g), Rhode Island Red was intermediate (359.18±5.91g) and Plymouth Rock (321.15±16.13g) was lowest among the hybrids. The average weight of the pure breed, the Southern Light Ecotype after six weeks was lower than all of the hybrids (145.50±23.77g). Rhode Island White had the highest percentage weight gain (2874.43% initial weight) after six

weeks. Plymouth Rock (1053.14% initial weight) was intermediate and Rhode Island Red (986.12% initial weight) was lowest among the hybrids. The weight gain for the pure breed Southern Light Ecotype was lower than the hybrids (441.50% initial weight). The feed conversion ratio of the different chicken breeds studied per week is shown in Fig. 1. The highest average feed conversion ratio was recorded for Rhode Island White (Average = 0.394 ± 0.0047), Plymouth Rock (Average = 0.373 ± 0.0051) was intermediate and Rhode Island Red (Average = 0.366± 0.0048) was lowest among the hybrids. The purebred Southern light ecotype (Average = 0.346± 0.0047) had a lower feed conversion ratio than the hybrids. The difference was significant (ANOVA, $F_{3, 20} = 19.53$, P<0.05).

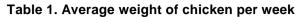
The weekly mortality rates of the different chicken breeds studied is shown in Fig. 2. The highest mortality rate after six weeks was recorded the purebred, the Southern Light Ecotype (33.3%); followed by Plymouth Rock (20.0%), Rhode Island White (6.67%) and Rhode Island Red (0% mortality). The difference in mortality was not significant (ANOVA, $F_{3, 20}$ =0.9547, P>0.05).

There was significant positive linear correlation between average body weight and food consumed per week for all the chicken breeds. For Rhode Island White (n=6, r=0.999996, critical value= ± 0.811) (Fig. 3), for Plymouth Rock (n=6, r=0.983363, critical value= ± 0.811) (Fig. 4), for Rhode Island Red (n=6, r=0.967425, critical value= ± 0.811) (Fig. 5), for Southern Light Ecotype (n=6, r=0.971113, critical value= ± 0.811) (Fig. 6). There was negative linear correlation between food conversion ratio and average body weight for all the chicken breeds. It was not significant.

4. DISCUSSION

The study showed differences in average weight of day old chicks of the different breeds. This could be due to differences in genetic composition [11] reported that maternal genes were involved in determining egg weight, yolk weight, albumen weight, and percentage of albumen dry matter and that this greatly affected chick body weight at hatch [12] in turn reported difference in day old chick weight in Rhode Island Red, Fayoumi chickens and local Tanzanian chickens.

| Weeks | Treatment 1 Rhode Island White | Treatment 2 Plymouth Rocks | Treatments 3 Rhode Island Red | Treatment 4 Southern light ecotype |
|------------------|--------------------------------------|-------------------------------|-------------------------------------|--|
| Week 1 | 360.96 | 270.85 | 330.07 | 260.87 |
| Week 2 | 106.65 | 350.18 | 390.40 | 320.37 |
| Week 3 | 255.22 | 126.55 | 109.27 | 357.98 |
| Week 4 Week 5 | 561.16 | 167.39 | 185.27 | 365.19 |
| Week 6 | 776.69 | 221.93 | 227.86 | 111.27 |
| | 856.81 | 269.72 | 314.69 | 128.39 |



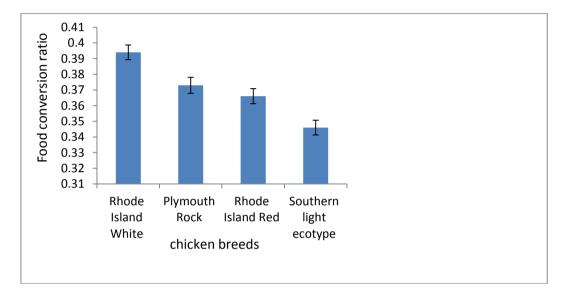


Fig. 1. Average food conversion ratio of the chicken breeds

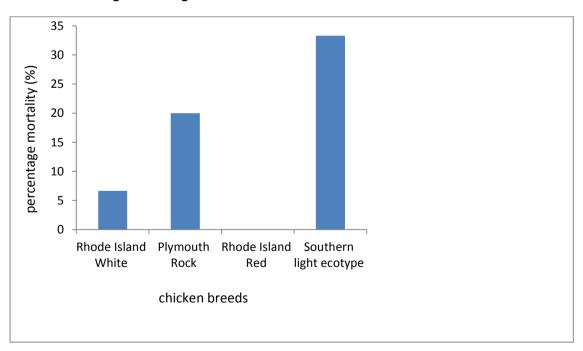
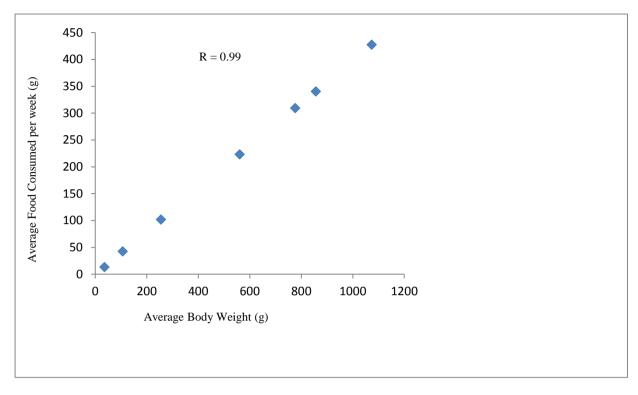
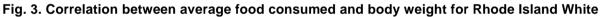


Fig. 2. Percentage Mortality of the chicken breeds

Obudulu et al.; JAERI, 22(5): 19-27, 2021; Article no.JAERI.73405





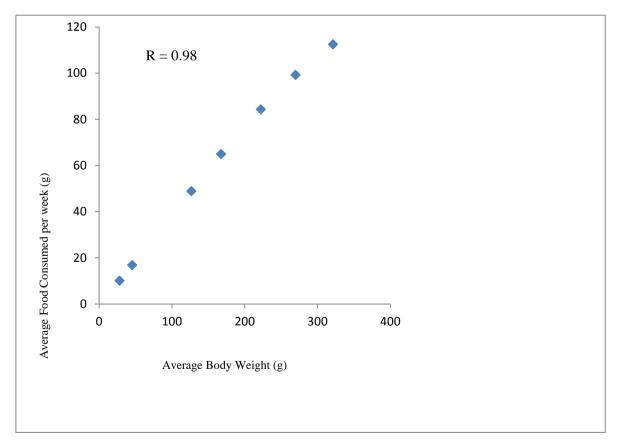


Fig. 4. Correlation between average food consume and body weight for Plymouth Rock

Obudulu et al.; JAERI, 22(5): 19-27, 2021; Article no.JAERI.73405

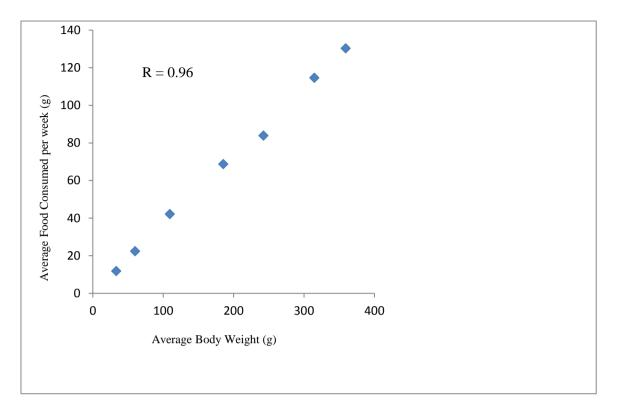


Fig. 5. Correlation between average food consume and body weight for Rhode Island red

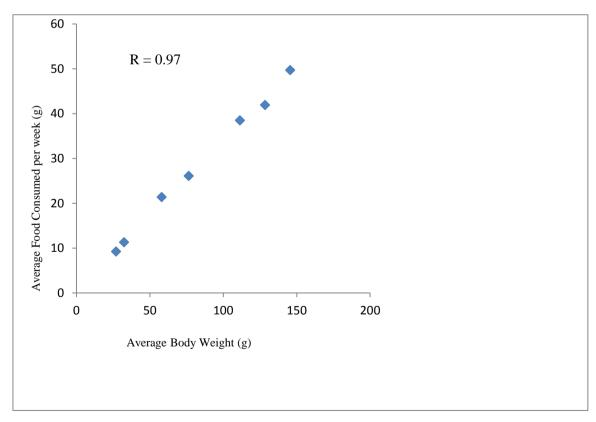


Fig. 6. Correlation between average food consumed and body weight for Southern light ecotype

The study showed differences in the growth rate of the different chicken breeds which could be attributed to differences in food intake and genetic composition [13] reported that chicken growth hormone (cGH) gene play a crucial role in controlling growth and metabolism, [14] observed marked strain and breed differences for body weight while [15] observed that Rhode Island Red x Fayoumi crossbred chickens performed better in terms of growth performances compared to pure breed Fayoumi [16] reported that growth rate and efficiency were linked to the ability to consume, digest, absorb and metabolize dietary nutrients. The poor growth rate of the pure breed Southern Light Ecotype could be attributed to lower feed intake, genetic composition and lower weight of newborn chick which could affect the weight of their broiler chicks to market age. The study showed differences in the growth rates at different ages, with fastest growth in first two weeks of life. A possible explanation will be that food conversion efficiency decreased with age due to stress and other environmental factors arising from growth. The findings are consistent with those of [17] who reported higher weight and growth rates in the first eight weeks of growth.

The study showed difference in food consumed by the different breeds. The difference in food intake could be genetic arising from improved nutrition and genetic selection and increased body need, gut volume and absorption capacity [18] found significant effect of strains on feed consumption and feed conversion ratio between broiler chicken breeds.

The study showed differences in the food conversion ratio with Rhode Island White chicken having the highest among the breeds [19] reported differences in feed efficiency of various breeds [20] also observed differences in feed conversion ratio. The difference and higher values for the hybrid could be explained by genetic variation and improvement through intensive breeding.

The study showed a strong positive correlation between mean weight of chicken and amount of food consumed per week for all the breeds. The result suggests that food consumption increases with increase in body weight [15] explained that bodily weight gain was mainly related to feed consumption and feed conversion efficiency, both of which depends on the physiological condition of the birds, climatic

condition and other factors. Furthermore there was no correlation between feed conversion ratio and body weight [21] reported a negative correlation between weight gain and food conversion ratio in turkey (Meleagris gallopavo). The result could be due to a diversion of a greater amount of nutrient to maintenance than to growth as the chicken grows older. The findings are consistent with those of [22]. The lower mortality of the hybrids could be explained by differences in genetic composition and disease resistance, and by the ability to adapt to the surrounding and housing management system used. The results are consistent with those of [23] who reported that cross-breeding improved chick viability. The mortality during the rearing period was higher than for the growing period for all the breeds suggesting that the birds were yet to build up their immunity to meet the challenges of their environment.

Njenga [24] recorded different mortality and reported that crossbred offspring of Rhode Island Red and Fayoumi had the low mortality among four different breeds reared under semiscavenging system. The high mortality of the pure breed Southern light ecotype could be due to their being unaccustomed to confinement and to diseases common under confined conditions [25] observed high incidences of mortality among indigenous birds when kept under confinement. The immunity of purebreds under intensive rearing has also been known to deceases.

Overall, the study showed that among the chicken breeds studied leghorn white had the best growth rate, food consumption and food conversion rate, while Rhode Island Red chicken had the least mortality rate. Further studies to explore the role of immunity, adaptability to stress and harsh environment and other factors are warranted.

5. CONCLUSION

The result of the study, suggest that Rhode Island White was the best hybrid chicken in terms of growth in body weight, among the breeds of chicken studied, while Rhode Island Red was the best breed in terms of survival rate for the the breeds of chicken kept under intensive management.

ETHICAL APPROVAL

All authors hereby declare that "Principles of laboratory animal care" (NIH publication No. 85-

23, revised 1985) were followed, as well as specific national laws where applicable. All experiments have been examined and approved by the appropriate ethics committee.

COMPETING INTERESTS

Authors have declared that no competing interests exist.

REFERENCES

- 1. Damerow G. Raising broiler chickens. Ogden Publications Inc Topeka, Kansas. 2014;1-5.
- Delgado C. Rising demand for meat and milk in developing countries: implications for grasslands-based production. In Grassland: a global resource (ed. McGilloway D. A., editor). The Netherlands: Wageningen Academic Publishers. 2005;29-39.
- 3. Smith RE, Pesti MG. Metabolism and nutrition influence of broiler strain cross and dietary protein on the performance of broilers. Poult. Sci. 1998;77:276-281.
- 4. Crawford DR. Poultry breeding and genetics (First Ed). Elsevier Science Publisher Amsterdam, The Netherlands. 1990;599-644.
- 5. Haitook T. Study on chicken meat production for small scale farmers in Northeast Thailand. Kassel University press GmbH. 2006;28.
- 6. Esmaeil S. Factors affecting feed consumption and conversion by broiler chicken. Poult. Int. 2001;40(7):40-46.
- McMinn JE, Baskin DG, Schwartz MW. Neuroendocrine mechanisms regulating food intake and body weight. Obesity Rev. 2000;1:37–46.
- 8. Nir I. Interaction of genetic stocks, growth rate, feeding regime and metabolic diseases. Proceeding of the 10th European poultry conference. World's Poultry Science Association, Israel branch, Jerusalem. 1998;105-112.
- 9. Thiele HH. Management recommendations for rearing pullets for alternative housing systems. Lohmann Information. 2007;42:14-24.
- National Research Council. Nutrient requirements of poultry. 9th rev. ed. National Academy Press, Washington D. C., USA; 1994.
- 11. Rahman J, Farshad G. Effects of maternal factors on day-old chick body weight and

its relationship with weight at six weeks of age in a commercial broiler line. Asian-Aust. J. Anim. Sci. 2010;23(3):302-307.

- 12. Malago JJ, Baitilwake MA. Egg traits, fertility, hatchability and chick survivability of Rhode Island Red, local and crossbred chickens. Tanzania Vet. J. 2009;26: 24-36.
- 13. Nie Q, Sun B, Zhang D, Luo C, Ishag NA, Lei M, Yang G, Zhang X. High diversity of the chicken growth hormone gene and effects on growth and carcass traits. J Hered. 2005;96(6):698-703.
- 14. Ajayi FO, Ejiofor O. Effects of genotype X sex interaction on growth and some developmental characteristics of ross and anak broiler strains in the high rainforest zone of Nigeria. Asian J. Poultry Sci. 2009;3:51-56.
- Azharul IM, Ranvig H, Howlider MAR. Comparison of growth rate and meat yield characteristics of cockerels between Fayoumi and Sonali under village conditions in Bangladesh; 2005. Available:http://www.lrrd.org/lrrd17/2/azha 17021.htm
- 16. Pym RAE. Genetic aspects of food intake and food utilisation efficiency for growth in chickens. Australian Poultry Science Symposium. 2005;17:153–62.
- EI-Dlebshany AE, El-Tahawy WS, Amin EM. Inheritance of some blood plasma constituents and its relationship with body weight in chickens. Egypt. Poult. Sci. 2009;29:465–480.
- Taha AE, Abdel-Ghany FA, Sharaf MM. Strain and sex effects on productive and slaughter performance of developed local Egyptian and Canadian chicken strains. Egypt Poult. Sci. 2010;30:1059-1072.
- Olawumi SO, Dudusola I. Assessment of long-term production traits of three breeds of exotic commercial layers in the derived savannah zone of Nigeria. J. Applied Nat. Sci. 2011;3:20-24.
- 20. Rondelli S, Martinez O, Garcia PT. Sex effect on productive parameters, carcass and body fat composition of two commercial broilers lines. Brazil. J. Poult. Sci. 2003;5:169-173.
- 21. Case LA, Wood BJ, Miller SP. The genetic parameters of feed efficiency and its component traits in the turkey (*Meleagris gallopavo*). Genetic Selection Evolution. 2012;44:2. DOI: 10.1186/1297-9686-44-2

Obudulu et al.; JAERI, 22(5): 19-27, 2021; Article no.JAERI.73405

- 22. Scott TA. Variation in food intake of broiler birds. Recent Advances in Animal Nutrition in Australia. 2005;15:237-244.
- 23. Nawar ME, Abdou FH. Analysis of heterotic gene action and maternal effects in crossbred Fayoumi chickens. Egypt Poultry Sci. 1999;19:671-689.
- 24. Njenga SK. Productivity and sociocultural aspects of local poultry phenotypes in coastal Kenya. Degree Diss. The Royal Veterinary and Agricultural University, København, Denmark; 2005.
- 25. Brannange E, Pearson S. Ethiopian animal husbandry. Uppasala, Sweden. 1990;127.

© 2021 Obudulu et al.; This is an Open Access article distributed under the terms of the Creative Commons Attribution License (http://creativecommons.org/licenses/by/4.0), which permits unrestricted use, distribution, and reproduction in any medium, provided the original work is properly cited.

Peer-review history: The peer review history for this paper can be accessed here: https://www.sdiarticle4.com/review-history/73405